Annexe 4

Fees and Charges 2024/2025

		Unit of Charge	VAT Indicator	Existing Charge	Proposed Charge	% Increase	% Increase Explanatory Notes		Proposed Additional Yield
Assets & Property				£	£			£	£
Surveyor's Fees									
Request from owners/occupiers to purchase additional land	Waverley Set	Per Request	OS	600.00	627.00	4.5% Co	ollected in advance		
Request from owners/occupiers for the grant of a permanent easement	Waverley Set	Per Request	OS	600.00	627.00	Ea pr	ollected in advance asements that become otracted may be subject a further charge of £450		
Request for access/drainage rights	Waverley Set	Per Request	OS	600.00	627.00	4.5% Co	ollected in advance		
Request for assignment of leases (where lease allows)		Per Request				Μ	inimum charge		
Residential Premises	Waverley Set		OS	300.00	313.50	4.5% M	inimum charge		
Commercial Tenancies	Waverley Set		OS	818.00	854.90	4.5% M	inimum charge		
Request for freeholder/landlord's consent for change of use/sub-letting/alterations etc. (where lease allows)		Per Request				Μ	inimum charge		
Residential Premises	Waverley Set		OS	300.00	313.50		inimum charge	6,044	272
Commercial Tenancies	Waverley Set		OS	818.00	854.90		inimum charge		
Sports Clubs/Community Groups etc	Waverley Set		OS	136.00	142.20	5.1% M	inimum charge		
Grant of licence to use land or accessway	Waverley Set	Per Request	OS	382.00	399.20	4.5%			
						Co	ollected in advance		
Request for a tenant's reference	Waverley Set	Per Request	OS	191.00	199.60	4.5%			
Discharge /Relaxation of a covenant	Waverley Set	Per Request	OS	600.00	627.00	4.5%			
Request for Wayleave									
Commercial Household	Waverley Set Waverley Set	Per Request Per Request	OS OS		750.00 300.00				
Grant/renewal of lease (where appropriate) Commercial	Waverley Set	Per Request	OS	818.00	854.90	4.5% M	inimum charge		
S42 lease extension	Waverley Set	Per Request	OS		300.00				

VAT         Existing India of Charge         Yat Charge         Propose Charge         Yit resist Charge         Epilehatory Notes         2023/24 biddentity tele adductanty tele social social           Connect Listing         I         <										
Cameral of Commercial Section 1999         Co			Unit of Charge		-	•	% Increase	Explanatory Notes	including Ad	
Berough Hall, Godalning         123.39         5.50           Casal Use         Main Hall         Waverley Set, Per Hour         05         46.10         48.20         4.06           Monday, "Finday Bam Gam Monday, Thunday Gam. Multinght         Waverley Set, Per Hour         05         46.10         48.20         4.06           Monday, Thunday Gam. Multinght         Waverley Set, Per Hour         05         56.10         58.70         4.06           Monday, Thunday Gam. Multinght         Waverley Set, Per Hour         05         34.30         45.60         4.06           Monday Thunday Gam. Multinght         Waverley Set, Per Hour         05         34.30         45.60         4.06           Monday Thunday Gam. Multinght         Waverley Set, Per Hour         05         34.30         35.50         4.06           Monday Thunday Gam. Multinght         Waverley Set, Per Hour         05         70.70         73.90         4.3%           Brough Hall Complex         Per Hour         05         70.70         73.90         4.3%         4.3%           Brough Hall Complex         Waverley Set, Per Hour         05         70.70         73.90         4.3%         4.3%           Staturdiy Sam. Multinght         Waverley Set, Per Hour         05         70.70         73					£	£				£
Casal Juan         Man Pall         Minday - Finday & Am - Opin       Waverley Set       Per Hour       DF       5.010       5.200       4.6%         Minday - Sinday & Gan - Singin       Waverley Set       Per Hour       DF       5.010       5.200       4.6%         Exited ward Minday - Sinday & Gan - Singin       Waverley Set       Per Hour       DF       5.010       5.200       4.6%         Chilesen State       Biologin Additionation State - Singin       Waverley Set       Per Hour       DF       5.000       5.200       4.6%         Minday - Finday - Sinday & Am - Opin       Waverley Set       Per Hour       DF       5.000       5.200       4.6%         Minday - Finday - Sinday & Gan - Singin       Waverley Set       Per Hour       DF       5.000       5.200       4.5%         Processing - Gan - Singin       Waverley Set       Per Hour       DF       5.000       5.200       4.5%         Processing - Gan - Singin       Waverley Set       Per Hour       DF       7.000       7.300       4.5%         Processing - Gan - Singin       Waverley Set       Per Hour       DF       7.000       5.00       5.00         Processing - Gan - Singin       Waverley Set       Per Hour       DF <t< td=""><td>Commercial Services</td><td></td><td></td><td></td><td></td><td></td><td></td><td></td><td></td><td></td></t<>	Commercial Services									
Ain Hall Mondry - Friday & Barn - Opm Mondry - Bruthout Start Part Hour Mondry - Mondry Bruthout Mondry - Mondry Bruthout Mondry - Bruthout DEPer Hour DEDE65.10 55.10 56.10 56.10 76.7046.06 76.20Children's Parties Bruthdy Start Start Bruthout Mondry - Friday & Barn - SpinWaverley Set Waverley SetPer Hour DEDE43.80 76.2045.80 75.204.696Children's Parties Bruthdy and Sunda San - SciDonWaverley Set Waverley SetPer Hour Per HourDE43.80 76.2055.50 75.204.696Mondry - Friday Barn - Spin 	Borough Hall, Godalming								123,395	5,550
Nonday - Friday Sam - Spin Nonday - Thurdy Spin - MiniphWaverley Set Waverley Set Per HourOE S 610 S 650 S 65044.6% S 65.0 S 64.0%Obiday - Structurey Spin - Si30pmWaverley Set Waverley SetPer Hour Per HourOE S 610 S 610 S 62045.80 S 650 S	Casual Use									
NondayNond	Main Hall									
Friday - StudayGenFar HourOEF7.4070.504.6%Childray Farties Saturday and Studa Bam - 5:30pmWaverley SetPer HourOE43.8045.804.6%Court Room Monday - Thursday 6pm - MidnightWaverley SetPer HourOE34.9036.504.6%Monday - Thursday 6pm - MidnightWaverley SetPer HourOE34.9045.904.6%Monday - Thursday 6pm - MidnightWaverley SetPer HourOE34.9045.904.6%Friday - Studay6pm - 11pmWaverley SetPer HourOE70.7073.904.5%Fried scultge Time Landing Waverley SetPer HourOE70.7073.904.5%Other Time Landing Waverley SetPer HourOE70.7073.904.5%Other Time Landing Waverley SetDaily Charge Per Clath90.005.3%5.3%Other Time Landing Waverley SetDaily Charge Per Clath9.409.905.3%Other Time Landing Waverley SetDaily Charge Per Bottle20% discount applied5.3%Charge CortageWaverley SetDaily Charge Per HourOE20.9021.904.6%Monday - Friday Sum - Com Waverley SetPer Hour Per HourOE20.9021.904.6%CortageWaverley SetPer Hour Per HourOE20.9021.904.6%Monday - Friday Sum - Gon Waverley SetPer Hour Per HourOE20.9021		-								
Children's Parties Saturday and Sunda Bam - 5:30pmWaverley SetPer HourOE43.8045.804.6%Cont Room Monday - Friday Sam - 5im Monday - Thursday 6pm - MidrightWaverley SetPer Hour Per HourOE34.504.6%Cont Room Monday - Thursday 6pm - MidrightWaverley SetPer Hour Per HourOE34.504.6%Borough Hall Complex Friday - Sunday 6pm - ItpmWaverley SetPer Hour Per HourOE70.7073.904.5%Borough Hall Complex Friday - Sunday 6pm - ItpmWaverley SetDaly Charge86.9090.904.6%Cher Tiered Sasting Linen Laundry Waverley SetDaly Charge86.9090.904.6%Waverley SetDaly Charge11.8012.405.1%Waverley SetDaly Charge23%24.404.7%ChargeWaverley SetDer Clarh9.404.80Waverley SetPer Bottle20% discount applied4.8%Monday - Thursday 6pm - Midright Maverley SetPer HourOE20.9021.90Monday - Thursday 6pm - Midright Monday - Thursday 6pm - Midright Monday - Thursday 6pm - Midright Maverley SetPer HourOE20.9021.904.8%Monday - Thursday 6pm - Midright Monday - Thursday 6pm - Midright Monday - Thursday 6pm - Midright Maverley SetPer HourOE20.9021.904.8%Monday - Thursday 6pm - Midright Monday - Thursday 6pm - Midright Monday - Thursday 6pm - Midright Maverley SetPer HourOE20.90 <td></td> <td>•</td> <td></td> <td></td> <td></td> <td></td> <td></td> <td></td> <td></td> <td></td>		•								
Saturday and Sunda Jam - S20pmWaverley SetPer HourOE43.8045.804.6%Court Room Monday - Friday Sam - GpmWaverley SetPer HourOE34.9036.504.6%Monday - Thizay Sam - GpmWaverley SetPer HourOE34.9036.504.6%Briday - Sunday Gpm - 11pmWaverley SetPer HourOE34.9036.504.6%Briday - Sunday Gpm - 11pmWaverley SetPer HourOE70.7073.904.5%Briday - Sunday Gpm - 11pmWaverley SetPer HourOE70.7073.904.5%Other Tiered seating Linen LaundryWaverley SetPer HourOE70.7073.904.5%Other Griday - Sunday Gpm - 11pmWaverley SetPer HourOE70.7073.904.5%Other ContageWaverley SetPer HourOE70.7073.904.5%Other ContageWaverley SetPer HourOE70.7073.904.5%Other ContageWaverley SetPer HourOE70.7073.904.5%Other ContageWaverley SetPer HourOE20.905.1%5.1%Other ContageWaverley SetPer HourOE20.905.1%5.1%Other ContageWaverley SetPer HourOE20.901.904.6%Monday - Finday Sam - Gpm Monday - Finday Sam - GpmWaverley SetPer HourOE20.901.904.8%Monday	Friday - Sunday 6pm - 11pm	Waverley Set	Per Hour	OE	67.40	70.50	4.6%			
Court BromMonday - Friday Barn - SpanWaveley Set Waveley SetPer Hour Per HourOE OE A4.90 S0.6036.50 A2.00 A2.00 A4.5%Borough Hall Complex Friday - Sunday 6 pm - 11pmWaveley Set Waveley SetPer Hour Per HourOE OE A4.90 A2.0036.50 A2.00 A2.004.5%Dorough Hall Complex Friday - Sunday 6 pm - 11pmWaveley Set Waveley SetPer Hour Delly ChargeOE A6.90 A0.0030.90 A.6%Oth Uinen Laundry Waveley SetWaveley Set Per KotteDelly Charge Per Botte30.90 A.6%4.6% A.5%Other GrageWaveley Set Waveley SetDelly Charge Per Botte20.90 A.6%4.6% A.5%Other GrageWaveley Set Per BotteDelly Charge A.8%30.0 S.3% S.3%4.5%Other GrageWaveley Set Per BotteDelly Charge A.8%30.0 S.3%4.5%Other GrageWaveley Set Per BotteDelly Charge A.8%30.0 S.3%4.5%Other GrageWaveley Set A.8%Delly Charge Per Botte20.9% A.8%4.6%Other GrageWaveley Set A.8%Delly Charge A.8%50.0 S.3%4.6%Other GrageWaveley Set Per Hour OE20.9% A.8%4.6%Monday - Finday Sam - Gpm Monday - Finday Sam - Gpm Maveley Set Monday - Finday Sam - GpmWaveley Set Per Hour OE20.9% A.9%4.8%Concare Monday - Finday Sam - Gpm Monday - Finday Sam - GpmWaveley Set Per Hour OE	Children's Parties									
Maday - Friday - Sama - 6pm       Waverley Set       Per Hour       OE       34.90       35.50       4.5%         Monday - Thursday 6pm - Midnight       Waverley Set       Per Hour       OE       34.90       37.00       4.5%         Friday - Sunday 6pm - 11pm       Waverley Set       Per Hour       OE       70.70       73.90       4.5%         Other       Tiered Seating       Waverley Set       Per Hour       OE       86.90       90.90       4.6%         Uinen Laundy       Waverley Set       Delly Charge       86.90       90.90       4.5%         Other       Tiered Seating       Waverley Set       Delly Charge       11.80       12.40       5.3%         Stage PA System       Waverley Set       Dally Charge       23.30       24.40       5.3%         Cragaisations/ Waverley Set       Waverley Set       Per Bottle       4.80       5.10       6.3%         Crakage       Waverley Set       Per Hour       OE       20.90       24.40       5.3%         Monday - Friday Sam - 6pm       Waverley Set       Per Hour       OE       20.90       21.90       4.8%         Monday - Friday Sam - 6pm       Waverley Set       Per Hour       OE       20.90       21.90       4.8%	Saturday and Sunda 9am - 5:30pm	Waverley Set	Per Hour	OE	43.80	45.80	4.6%			
Monday - Thursday 6 gm - Midnight Friday - Sunday 6 gm - 11 gmWaverley Set Waverley SetPer Hour Per HourOE S 0.6044.90 S0.6047.70 S.0.604.7% 4.5%Brough Hall Complex Friday - Sunday 6 gm - 11 gmWaverley SetPer HourOE70.70 S 0.6073.904.5%Other Tiered setting Linen Laundry Waverley SetWaverley SetDaily Charge Per Cloth86.90 94.0390.90 9.904.6% 4.5%Other Linen Laundry Waverley SetWaverley SetDaily Charge Per Cloth86.90 94.0390.90 9.304.6% 5.3%Christige A System CorkageWaverley SetDaily Charge Per Bottle20% 4.8047.00 5.104.6% 6.3%Regular UseWaverley SetDaily Charge Per Bottle20% 4.8047.80 5.104.6% 6.3%Monday - Friday Sam 6 gm Friday - Sunday 6 gm - 11gmWaverley SetPer HourOE Per Hour20.90 2.9021.90 3.0404.8% 4.8%Monday - Friday Sam 6 gm Monday - Friday Sam 6 gm Monda	Court Room									
Friday SundayGpm - 11pmWaverley SetPer Hour50.6052.904.5%Borough Hall Complex Friday - SundayWaverley SetPer HourOE70.7073.904.5%Other Tiered seating Linen Landry Waverley SetWaverley SetDaily Charge Per Cloth86.9090.904.5%Other Tiered seating Linen Landry Waverley SetDaily Charge Per Cloth86.9090.904.5%Other Tiered seating Linen Landry Waverley SetDaily Charge Per Cloth18.0012.405.1%Stage PA System CorkageWaverley SetDaily Charge Per Bottle20% discourt applied5.1%Regular UseWaverley SetPer HourOE20.9021.904.8%Monday - Friday Sam - 6pm Moday - Firday Sam - 6pm HaldWaverley SetPer HourOE20.9021.904.8%CortRoon/Sar Monday - Firday Sam - 6pm Moday - Firday Sam - 6pm Moday - Firday Sam - 6pm Moday - Firday Sam - 6pm Maverley SetPer HourOE20.9021.904.6%CortRoon/Sar Monday - Firday Sam - 6pm Monday - Firday Sam - 6pm Maverley SetPer HourOE20.9021.904.6%CortRoon/Sar Monday - Firday Sam - 6pm Monday - Firday Sam - 6pm<		-								
Borough Hall Complex Friday Sunday 6pm - 11pmWaverley SetPer HourOE70.7073.904.5%Other Tiered seating Linen Laundry Waverley SetDaily Charge Per Cloth86.9090.904.6%Stage PA System CorkageWaverley SetDaily Charge Per Cloth23.3024.405.1%Stage PA System CorkageWaverley SetDaily Charge Per Bottle20% discount applied6.3%Christel Linen Laundry Water Urn Stage PA System CorkageWaverley SetDaily Charge Per Bottle23.3024.404.7%Stage PA System CorkageWaverley SetPer Bottle20% discount applied 4.806.3%5.106.3%Christel Linen Linen Organisations/ Waverley EC staffWaverley SetPer HourOE20.9021.904.8%Monday - Friday Fiday Sam - 6pm Monday - Friday Sam - 6pm Monday - Friday Sam - 6pmWaverley SetPer HourOE20.9021.904.8%Corkson/Gar Monday - Friday Sam - 6pm Monday - Friday Sam - 6pmWaverley SetPer HourOE20.9021.904.8%Monday - Friday Sam - 6pm Monday - Friday Sam - 6pmWaverley SetPer HourOE20.9021.904.6%Corkson/Gar Monday - Friday Sam - 6pm Monday - Friday Sam - 6pm Monday - Friday Sam - 6pmWaverley SetPer HourOE20.9021.904.6%Monday - Friday Sam - 6pm Monday - Friday Sam - 6pm Monday - Friday Sam - 6pm Monday - Friday Sam - 6pmWaverley SetPer HourOE		•		OE						
Friday - SundayGpm - 11pmWaverley SetPer HourOE70.7073.904.5%Other Tireds seating Linen Laundry Waverley SetDaily Charge86.9090.904.6%Linen Laundry Waverley SetDaily Charge11.8012.405.1%Stage PA System CorkageWaverley SetDaily Charge23.3024.404.7%Stage PA System CorkageWaverley SetDaily Charge23.305.3%Charitable and Non profit making organisations/ Waverley Bct saffZ0% discourt applied6.3%Regular UseFriday - Sam - 6pm Waverley SetWaverley SetPer HourOE20.9021.904.8%Monday - Friday - Sum 4 (friday - Sum - 6pm Monday - Friday - Sum 6 (friday -	Friday - Sunday 6pm - 11pm	Waverley Set	Per Hour		50.60	52.90	4.5%			
Other Tirred seating Linen LaundryWaverley Set Waverley SetDaily Charge Per Cloth86.90 9.00 9.904.6% 5.3% 5.3% Mater UrnWater Urn Stage PA System CorkageWaverley Set Waverley SetDaily Charge Daily Charge11.80 4.8012.40 5.10CorkageWaverley Set Waverley SetDaily Charge Per Bottle23.30 4.8024.40 6.3%Charitable and Non profit making organisations/ Waverley Set Ber Bottle20% discount appliedRegular UseWaverley Set Monday - Friday Friday Sam - 6pmWaverley Set Waverley SetPer Hour Per HourOE 20.90 0E21.90 4.8% 4.8%Cont Room/Bar Monday - Fhurday Bam - 6pm Monday - Fhurday Bam - 6pmWaverley Set Waverley SetPer Hour Per HourOE 0E 20.90 0E4.6% 4.8%Court Room/Bar Monday - Fhurday Bam - 6pm Monday - Fhurday Bam - 6pm Monday - Fhurday Bam - 6pmWaverley Set Waverley Set Per HourOE 0E 20.90 20.904.6% 20.40Court Room/Bar Monday - Fhurday Bam - Maverley Set Monday - Fhurday Bam - Midnight Waverley Set Waverley Set Per HourOE 20.90 20.90 20.904.6% 20.40 20.90	Borough Hall Complex									
Tiered seating Linen LaundryWaverley Set Waverley Set Waverley SetDaily Charge Per Cloth96.904.6%Water Um Stage PA System CorkageWaverley Set Waverley SetDaily Charge11.8012.405.1%Stage PA System CorkageWaverley Set Waverley SetDaily Charge23.3024.404.7%CorkageWaverley SetPer Bottle4.805.106.3%Charitable and Non profit making organisations/ Waverley SetPer Bottle20% discount applied5.3%Regular UseVaverley SetPer Hour Per HourOE 20.9021.904.8% 4.8%Monday - Fniday Friday Sam - 6pmWaverley Set Waverley SetPer Hour Per HourOE 20.9021.904.8% 4.6%Cont Room/Bar Monday - Thursday 6pm - MidnightWaverley Set Waverley SetPer Hour Per HourOE 20.9016.00 20.904.6% 4.8%Monday - Fniday Monday - Thursday 6pm - MidnightWaverley Set Waverley SetPer Hour Per HourOE 20.9016.00 20.904.6%	Friday - Sunday 6pm - 11pm	Waverley Set	Per Hour	OE	70.70	73.90	4.5%			
Linen LaundryWaverley SetPer Cloth9.409.905.3%Waver UrnWaverley SetDaily Charge11.8012.405.1%Stage PA SystemWaverley SetDaily Charge23.3024.404.7%CorkageWaverley SetPer Bottle4.805.106.3%Charitable and Non profit making organisations/ Waverley BC staffStage PA System5.3%5.1%5.1%Regular UseStage PA SystemStage PA SystemStage PA System6.3%5.10Main Hall Monday - FridayWaverley SetPer HourOE20.9021.904.8%Friday - Sunday - Gpm - MidnightWaverley SetPer HourOE29.0030.404.8%Monday - FridayBam - GpmWaverley SetPer HourOE29.0030.404.8%Monday - Friday Sam - Gpm - MidnightWaverley SetPer HourOE29.0030.404.8%Monday - Friday Sam - Gpm - MidnightWaverley SetPer HourOE29.0030.404.8%Monday - Friday Sam - Gpm - MidnightWaverley SetPer HourOE15.3016.004.6%Monday - Friday Sam - Gpm - MidnightWaverley SetPer HourOE15.3016.004.6%Monday - Friday Sam - Gpm - MidnightWaverley SetPer HourOE20.9021.904.8%	Other									
Water Urn Stage PA SystemWaverley Set Waverley Set Waverley SetDaily Charge Daily Charge11.80 23.30 23.3012.40 4.7%CorkageWaverley Set Waverley SetDaily Charge Per Bottle23.30 4.8024.40 6.3%Charitable and Non profit making organisations/ Waverley BC staff20% discount applied6.3%Regular UseMain Hall Monday - Friday FridayWaverley Set Maverley SetPer Hour Per HourOE OE 40.5020.90 4.8% 4.304.8% 4.3%Court Room/Bar Monday - Friday Monday - Friday Monday - Friday Monday - Friday Mane SpmWaverley Set Waverley Set Per HourOE OE 40.5016.00 4.6% 4.8%	Tiered seating	Waverley Set	Daily Charge		86.90	90.90	4.6%			
Stage PA System CorkageWaverley Set Waverley SetDaily Charge Per Bottle23.30 4.8024.40 5.104.7% 6.3%Charitable and Non profit making organisations/ Waverley BC staff<	Linen Laundry	Waverley Set	Per Cloth		9.40	9.90	5.3%			
CorkageWaverley SetPer Bottle4.805.106.3%Charitable and Non profit making organisations/ Waverley BC staff20% discount applied20% discount appliedRegular UseMain Hall Monday - Friday8am - 6pm Maverley SetWaverley SetPer Hour Per HourOE 20.9021.90 30.404.8% 4.8%Friday - Sunday6pm - 11pmWaverley SetPer Hour Per HourOE OE 20.9021.90 30.404.8% 4.7%Court Room/Bar Monday - FridayWaverley SetPer Hour Per HourOE OE 20.9016.00 21.904.6% 4.8%Monday - Friday8am - 6pm Waverley SetWaverley Set Per HourOE OE 20.9015.30 21.904.6% 4.8%		-								
20% discount appliedCharitable and Non profit making organisations/ Waverley BC staffRegular UseMain Hall Monday - FridayWaverley SetPer HourOE20.9021.904.8%Monday - Thursday 6pm - Midnight Friday - SundayWaverley SetPer HourOE29.0030.404.8%For Koom/Bar Monday - FridayWaverley SetPer HourOE15.3016.004.6%Monday - Friday 8am - 6pm Monday - Thursday 6pm - MidnightWaverley SetPer HourOE4.8%4.7%Court Room/Bar Monday - FridayWaverley SetPer HourOE15.3016.004.6%Monday - Thursday 6pm - MidnightWaverley SetPer HourOE20.9021.904.8%										
organisations/ Waverley BC staff Regular Use Main Hall Monday - Friday 8am - 6pm Waverley Set Per Hour OE 20.90 21.90 4.8% Monday - Thursday 6pm - Midnight Waverley Set Per Hour OE 29.00 30.40 4.8% Friday - Sunday 6pm - 11pm Waverley Set Per Hour OE 40.50 42.40 4.7% Court Room/Bar Monday - Friday 8am - 6pm Waverley Set Per Hour OE 15.30 16.00 4.6% Monday - Thursday 6pm - Midnight Waverley Set Per Hour OE 20.90 21.90 4.8%	Corkage	Waverley Set	Per Bottle		4.80	5.10	6.3%			
Main HallMonday - Friday8am - 6pmWaverley SetPer HourOE20.9021.904.8%Monday - Thursday6pm - MidnightWaverley SetPer HourOE29.0030.404.8%Friday - Sunday6pm - 11pmWaverley SetPer HourOE40.5042.404.7%Court Room/BarMonday - Friday8am - 6pmWaverley SetPer HourOE15.3016.004.6%Monday - Thursday6pm - MidnightWaverley SetPer HourOE20.9021.904.8%				20'	% discount appli	ed				
Monday - Friday8am - 6pmWaverley SetPer HourOE20.9021.904.8%Monday - Thursday6pm - MidnightWaverley SetPer HourOE29.0030.404.8%Friday - Sunday6pm - 11pmWaverley SetPer HourOE40.5042.404.7%Court Room/BarMonday - Friday8am - 6pmWaverley SetPer HourOE15.3016.004.6%Monday - Thursday6pm - MidnightWaverley SetPer HourOE20.9021.904.8%	Regular Use									
Monday - Friday8am - 6pmWaverley SetPer HourOE20.9021.904.8%Monday - Thursday6pm - MidnightWaverley SetPer HourOE29.0030.404.8%Friday - Sunday6pm - 11pmWaverley SetPer HourOE40.5042.404.7%Court Room/BarMonday - Friday8am - 6pmWaverley SetPer HourOE15.3016.004.6%Monday - Thursday6pm - MidnightWaverley SetPer HourOE20.9021.904.8%	Main Hall									
Monday - Thursday 6pm - MidnightWaverley SetPer HourOE29.0030.404.8%Friday - Sunday6pm - 11pmWaverley SetPer HourOE40.5042.404.7%Court Room/BarMonday - Friday8am - 6pmWaverley SetPer HourOE15.3016.004.6%Monday - Thursday 6pm - MidnightWaverley SetPer HourOE20.9021.904.8%		Waverley Set	Per Hour	OE	20.90	21.90	4.8%			
Court Room/BarMonday - Friday8am - 6pmWaverley SetPer HourOE15.3016.004.6%Monday - Thursday6pm - MidnightWaverley SetPer HourOE20.9021.904.8%										
Monday - Friday8am - 6pmWaverley SetPer HourOE15.3016.004.6%Monday - Thursday 6pm - MidnightWaverley SetPer HourOE20.9021.904.8%		-	Per Hour			42.40				
Monday - Friday8am - 6pmWaverley SetPer HourOE15.3016.004.6%Monday - Thursday 6pm - MidnightWaverley SetPer HourOE20.9021.904.8%	Court Room/Bar									
Monday - Thursday 6pm - MidnightWaverley SetPer HourOE20.9021.904.8%		Waverley Set	Per Hour	OE	15.30	16.00	4.6%			
Friday - Sunday6pm - 11pmWaverley SetPer HourOE29.20 <b>30.60</b> 4.8%		-								
	Friday - Sunday 6pm - 11pm	Waverley Set	Per Hour	OE	29.20	30.60	4.8%			

VAT Indicator OS = Standard OZ = Zero Rated OE = Exempt OO = Outside Scope

	Unit of Charge	8	Existing Charge	Proposed Charge	% Increase	Explana			
			£	£					
The court room, when used as a bar for social functions, will be closed at 11pm and clea	ared by 11.30pm.								
The above schedule excludes the Cinema which is shown below.									
Nursery School: to be agreed.									
Cancellation of a Casual Booking will incur a loss of the deposit paid. Cancellation of a booking within 28 days of the booked date will incur total cost of the booking to be levied.									

A cash deposit of £1,000 will be secured on any public function and an insurance indemnity of £2,000,000 required. An insurance indemnity certificate of £1,000,000 is required on all bookings.

A negotiation of rates chargeable can be made in circumstances beneficial to the Council and the client especially on regular use.

Bar facilities from 7pm - 11pm are part of the bookings for our clients if required.

Clients are not allowed to operate their own bar unless special permission and conditions apply

The premises must be cleared by the client and their guests by midnight.

Catering for large social functions will not be allowed to be carried out by the client unless special permission and conditions apply.

The Borough Hall complex is a non-smoking area.

Regular Hirers will be charged for all pre-confirmed dates within the financial year, any cancellations by the Hirer will not be refunded.

In the event of adverse weather, the Borough Hall Management reserves the right to cancel bookings at short notice

Regular Bookings cancelled by Management will be refunded at the end of the financial year

Waverley Set	OS	8.80	9.20	4.5%
Waverley Set	OS	7.70	8.10	5.2%
Waverley Set	OS	4.00	4.20	5.0%
Waverley Set	OS	7.70	8.10	5.2%
Waverley Set	OS	7.30	7.70	5.5%
	Waverley Set Waverley Set Waverley Set	Waverley SetOSWaverley SetOSWaverley SetOS	Waverley SetOS7.70Waverley SetOS4.00Waverley SetOS7.70	Waverley SetOS7.708.10Waverley SetOS4.004.20Waverley SetOS7.708.10

#### **Memorial Hall**

#### Casual Use

Main Hall - Miles Rafe Room						
Weekday	Waverley Set	Per Hour	OE	29.00	30.40	4.8%
Weekend	Waverley Set	Per Hour	OE	46.40	48.50	4.5%
All day hire weekend only	Waverley Set	Per Day	OE	1,156.70	1,208.80	4.5%
Exclusive Use weekend only	Waverley Set	Per Hour		104.20	108.90	4.5%
Wallace Room						
Weekday	Waverley Set	Per Hour	OE	17.40	18.20	4.6%
Weekend	Waverley Set	Per Hour	OE	23.30	24.40	4.7%
Ayres Room						
Weekday	Waverley Set	Per Hour	OE	17.40	18.20	4.6%
Weekend	Waverley Set	Per Hour	OE	23.30	24.40	4.7%
Combined Wallace & Ayres Rooms						
Weekday	Waverley Set	Per Hour	OE	23.30	24.40	4.7%
Weekend	Waverley Set	Per Hour	OE	34.90	36.50	4.6%

# Annexe 4.1

anatory Notes 2023/24 Budget Proposed including Additional Yield adjustments <u>£</u><u>£</u>

188,207

8,470

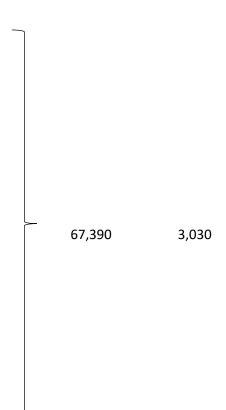
		Unit of Charge	VAT Indicator	Existing Charge	Proposed Charge	% Increase	Exp
				£	£		
Hawkins Room							
Weekday	Waverley Set	Per Hour	OE	17.40	18.20	4.6%	
Weekend	Waverley Set	Per Hour	OE	23.30	24.40	4.7%	
Mansey							
Weekday	Waverley Set	Per Hour	OE	17.40	18.20	4.6%	
Weekend	Waverley Set	Per Hour	OE	23.30	24.40	4.7%	
Regular Use							
Main Hall - Miles Rafe Room							
Weekday	Waverley Set	Per Hour	OE	23.30	24.40	4.7%	
Weekend	Waverley Set	Per Hour	OE	46.40	48.50	4.5%	
All day hire	Waverley Set	Per Day	OE	1,156.70	1,208.80	4.5%	
Exclusive Use	Waverley Set	Per Hour		104.20	108.90	4.5%	
Wallace Room							
Weekday	Waverley Set	Per Hour	OE	11.80	12.40	5.1%	
Weekend	Waverley Set	Per Hour	OE	17.40	18.20	4.6%	
Ayres Room							
Weekday	Waverley Set	Per Hour	OE	11.80	12.40	5.1%	
Weekend	Waverley Set	Per Hour	OE	17.40	18.20	4.6%	
Combined Wallace & Ayres Rooms							
Weekday	Waverley Set	Per Hour	OE	17.40	18.20	4.6%	
Weekend	Waverley Set	Per Hour	OE	23.30	24.40	4.7%	
Hawkins Room							
Weekday	Waverley Set	Per Hour	OE	11.80	12.40	5.1%	
Weekend	Waverley Set	Per Hour	OE	17.40	18.20	4.6%	
Mansey							
Weekday	Waverley Set	Per Hour	OE	11.80	12.40	5.1%	
Weekend	Waverley Set	Per Hour	OE	17.40	18.20	4.6%	
Performing Rights Tariff			OE		3% of hire		required
					charge	pro	vide their

Explanatory Notes 2023/24 Budget Proposed including Additional Yield adjustments £ £

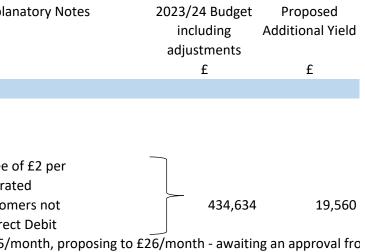
ed if hirer can sufficient eir own PRS certificate

		Unit of Charge	VAT Indicator	Existing Charge	Proposed Charge	% Increase	Explanat
House Name Changes, Street Naming and Numbering				£	£		
Property name additions/amendments							
Rename a road	Waverley set		00	356.40	<b>372.50</b>	4.5%	
Rename a property	Waverley set		00	119.20		4.5%	
Numbering of new properties							
First plot of any new development	Waverley set		00	237.20	) <b>247.90</b>	4.5%	
Additional plots 2 to 20	Waverley set		00	47.60	<b>49.80</b>	4.6%	
Additional plots 21 and above	Waverley set		00	36.10	<b>37.80</b>	4.7%	
Name building or block in addition to any number	Waverley set			61.80	) <b>64.60</b>	4.5%	
Penalty for retrospective engagement with SNN (project	Waverley set			168.40	<b>176.00</b>	4.5%	
Historical research (min of 2 hours)	Waverley set			56.10	<b>58.70</b>	4.6%	
Removing a name	Waverley set			67.40	<b>70.50</b>	4.6%	
Copy of postal plot	Waverley set			39.30	<b>41.10</b>	4.6%	
Amendment to previously agreed address	Waverley set			£54.50 + £27.25 per plot	£57.00 + £28.50 per plot amendment		
Site visit	Waverley set			56.10	<b>58.70</b>	4.6%	
Confirmation of address	Waverley set			28.10		4.6%	
Re-opening/Reviewing a file	Waverley set			166.50		4.5%	
Search and Photocopying							
Enquiries (Building Control)	Break even service	Minimum Charge	OS	56.10	) <b>58.70</b>	4.6%	
Copy Building Control certificate	Break even service	-	00	39.30	<b>41.10</b>	4.6%	
Withdrawing an application	Break even service			112.30	) <b>117.40</b>	4.5%	
Research (min 2 hours)	Break even service			56.10	<b>58.70</b>	4.6%	

natory Notes	2023/24 Budget including	Proposed Additional Yield
	adjustments	
	£	£



		Unit of Charge	VAT Indicator	Existing Charge	Proposed Charge	% Increase	Explar
				£	£		
Community							
Careline							
Analogue alarm (excluding VAT)	Waverley Set	Per Month	OS	19.70	20.60	in fo	lditional fee o voice generator r new custom
Digital alarm	Waverley Set	Per Month			26.00		iying by Direct rrently £25/m
- Housing Associations	Waverley Set	Contracts and pricit	ng individually	agreed			



		Unit of Charge	VAT Indicator	Existing Charge	Proposed Charge	% Increase	Explanatory Notes	2023/24 Budget Proposed including Additional Yield
								adjustments
Environment				£	£			£ £
Livionnent								
Waste Recycling								
Green Waste Collection Standard Charge:								
1 bin	Waverley Set	per Annum	00	78.50	82.10	4.6%		1,343,993 funds purchase of bins
Purchase of bin *	Waverley Set	per Item	00	44.00	46.00	4.5%		50,000 funds purchase of bins
Purchase of bins								
Black 140 litre refus Purchase of bin *	Waverley Set	per Item	00	33.00	34.50	4.5%		
Black 180 litre refus Purchase of bin *	Waverley Set	per Item	00	44.00	46.00	4.5%		
Black 360 litre refus Purchase of bin *	Waverley Set	per Item	00	66.00	69.00	4.5%		
Blue 140 litre recycl Purchase of bin *	Waverley Set	per Item	00	22.00	23.00	4.5%		funds purchase
								5,000 of bins
Blue 180 litre recycl Purchase of bin *	Waverley Set	per Item	00	22.00	23.00	4.5%		
Blue 240 litre recycl Purchase of bin *	Waverley Set	per Item	00	33.00	34.50	4.5%		
Blue 360 litre recycl Purchase of bin *	Waverley Set	per Item	00	44.00	46.00	4.5%		
Food caddies Purchase of bin *	Waverley Set	per Item	00	8.00	8.40	5.0%		
Please Note:								
All developer/property management company bin purch agreement of details in each case.	ases will be priced on ap	pplication and subject t	0					
Updrive collection								
Driveways less than Additional charge to customer		per Annum	OS	389.00	406.60	4.5%		
Driveways more tha Additional charge to customer		per Annum	OS	486.00	507.90	4.5%		

\* This charge recovers the cost of purchasing and delivering the bin.

		Unit of Charge	VAT Indicator	Existing Charge	Proposed Charge	% Increase Explanatory Notes
Parks & Countryside Fees				£	£	
Micro event (very small scale events or gatherings)					65.00	
Fairs - Operational day	Waverley set	Day	OE	729.80	762.70	4.5%
Fairs - Setting up / down	Waverley set	Day	OE	348.00	363.70	4.5%
Fetes / Village Shows	Waverley set	Day	OE	185.30	193.70	4.5%
Car Boot Sales	Waverley set	Day	OE	185.30	193.70	4.5%
Caravan Rallies - Per Unit	Waverley set	Night	OS	10.90	11.40	4.6%
Tilford Camp Site - Per Head	Waverley set	Night	OS	7.50	7.50	0.0%
Balloon launches	Waverley set Waverley set	per launch Annual fee	OE OE	95.50 1,212.50	99.80 1,267.10	4.5% 4.5% Exclusive right per site
Forest Schools	Waverley set Waverley set	Session Annual Licence	OE OE	47.20 272.50	49.40 284.80	4.7% 4.5%
Professional Dog Walking	Waverley set	Session	OE	19.20	20.10	4.7%
	Waverley set	Annual licence	OE	185.30	193.70	4.5% 1 person with 4 dogs on WBC s
Bonfires	Waverley set	Event	OE	129.20	135.10	4.6%
Ice Cream Vans	Waverley set Waverley set	6 months Per day	OE OE	1,874.90 61.80	1,959.30 64.60	4.5% Licenced exclusive use spot 4.5%
Mobile Catering	Waverley set	per month	OE	639.90	668.70	4.5% Licenced exclusive use spot
Bouncy Castle (use of land)	Waverley set	Session	OE	67.40	70.50	4.6%
Blessings (e.g. Frensham Pond)	Waverley set	Event	OS	61.80	64.60	4.5% in the water
Wedding Events on Open Spaces	Waverley set	Event	OS	235.80	246.50	4.5% exclusive use of land during the
Farnham Castle use of Farnham park for extra parking for castle	Waverley set	Annual	OS	1,212.50	1,267.10	4.5% overflow on grassed area, not i
Skip Licence	Waverley set	Per skip		61.80	64.60	4.5%

VAT Indicator OS = Standard OZ = Zero Rated OE = Exempt OO = Outside Scope

# Annexe 4.1

2023/24 Budget Proposed Additional Yield including adjustments £ £ 111,064 5,000

th 4 dogs on WBC sites

e of land during the event

grassed area, not necessarily only castle

		Unit of Charge	VAT Indicator	Existing Charge	Proposed Charge	% Increase	Explai
				£	£		
Temporary use of Council land for access, storage by residents	Waverley set	Per occasion		112.30	117.40	4.5%	
Town & Parish Council fee per annum for organising events on	Waverley set	Per Annum	OS	124.00	129.60	4.5%	
Officer call outs for site visits / meetings / utility meetings	Waverley set	Hour	OE	134.70	140.80	4.5%	
*The Council reserves the right to amend/revise the above liste	ed fees dependent	on the nature of the eve	ent being p	lanned. Events va	ary considerable	in size, nature, atten	dance, cha
Grazing Rights	Waverley set			By Negotiation <b>B</b>	y Negotiation		
Frensham Great Pond and Common Car Park Fees							
Frensham Common	Waverley set	up to 1 hr	OS	1.60	1.70	6.3% Rev	ised Ringo (
'Parking payable from 09:00 - 19:00	Waverley set	up to 2hr	OS	3.30	3.50	6.1%	Ū
	, Waverley set	up to 4hr	OS	4.40	4.60	4.5%	
	Waverley set	All day	OS	6.50	6.80	4.6%	
Out of hours call out charge for late stayers after 21:00 gate clos	•			54.50	57.00	4.6%	
Weybourne Road Allotments							
5 rod plot	Waverley set	per plot	OE	73.00	76.30	4.5%	
10 rod plot	Waverley set	per plot	OE	146.00	152.60	45%	no longer a tment holde
Still Photography							
Advertising, Books, Magazines etc.	Waverley set	Per Day	OS	By Negotiation <b>B</b>	y Negotiation		
Filming							
Film, tv or advertising	Waverley set	Per Day	OS	By Negotiation <b>B</b>	y Negotiation		
Set up and clear up days	Waverley set	Per Day	OS	By Negotiation <b>B</b>	v Negotiation		
	,,	,		-,	,		
University of creative arts - student filming requests	Waverley set	Annual fee	OS	1,184.50	1,237.90	4.5%	
Non UCA student filming charge					50.00	Nev	v fee
Music							
Recording or video	Waverley set	Per Day	OS	By Negotiation <b>B</b>	y Negotiation		

Site damage caused by events, filming etc.

Dependent of level of damage caused, will be invoiced according to quotes

VAT Indicator OS = Standard OZ = Zero Rated OE = Exempt OO = Outside Scope

### Annexe 4.1

lanatory Notes

2023/24 Budget Proposed including Additional Yield adjustments £ £

haritable status and

go Charging Scheme

r available to new Iders

		Unit of Charge	VAT Indicator	Existing Charge	Proposed Charge	% Increase Explanatory Notes	
Sports Pitches				£	£		
Football							
With Pavilion							
Full size pitch over 18's, 11v11	Waverley set	Match	OS	106.70	111.60	4.6%	
Full size pitch U13 - U18's, 11v11	Waverley set	Match	OS	64.10	67.00	4.5%	
Junior pitch U11-U12's, 9v9	Waverley set	Match	OS	50.60	52.90	4.5%	
Colleges/Businesses Seniors	Waverley set	Match	OS	114.60	119.80	4.5%	
Without Pavilion							
Full size pitch over 18's, 11v11	Waverley set	Match	OS	93.20	97.40	4.5%	
Full size pitch U13 - U18's, 11v11	Waverley set	Match	OS	55.00	57.50	4.5%	
Junior pitch U11-U12's, 9v9	Waverley set	Match	OS	41.60	43.50	4.6%	
Mini pitch U7-U10, 5v5 ad 7v7	Waverley set	Match	OS	38.30	40.10	4.7%	
Colleges/Businesses Seniors	Waverley set	Match	OS	101.00	105.60	4.6%	
Rugby							
Seniors	Waverley set	Match	OS	104.40	109.10	4.5%	
Mini Rugby	Waverley set	Match	OS	52.90	55.30	4.5%	
Junior (u18)	Waverley set	Match	OS	61.80	64.60	4.5%	
Colleges/Businesses Seniors	Waverley set	Match	OS	115.60	120.90	4.6%	
Training							
Football - no pitch use	Waverley set	Session	OS	30.40	31.80	4.6%	
Rugby - no pitch use	Waverley set	Session	OS	32.60	34.10	4.6%	
Football - pitch use	Waverley set	Session	OS	84.30	88.10	4.5%	
Rugby - pitch use	Waverley set	Session	OS	97.80	102.30	4.6%	
Cricket - with pavilion							
Seniors	Waverley set	Match	OS	115.60	120.90	4.6%	
Seniors (artificial wicket)	Waverley set	Match	OS	94.40	98.70	4.6%	
Colts	Waverley set	Match	OS	48.30	50.50	4.6%	
Colts (artificial wicket)	Waverley set	Match	OS	42.70	44.70	4.7%	
Colleges/Businesses Seniors	Waverley set	Match	OS	121.30	126.80	4.5%	
Cricket - without pavilion							
Seniors	Waverley set	Match	OS	98.90	103.40	4.6%	
Seniors (artificial wicket)	Waverley set	Match	OS	82.00	85.70	4.5%	
Colts	Waverley set	Match	OS	43.80	45.80	4.6%	
Colts (artificial wicket)	Waverley set	Match	OS	38.30	40.10	4.7%	
Colleges/Businesses Seniors	Waverley set	Match	OS	110.10	115.10	4.5%	
Broadwater Changing rooms	Waverley set	Match	OS	22.50	23.60	4.9% e.g. FCC cricket matches	

Note:

VAT is not chargeable on certain block/seasonal bookings of sports facilities.

VAT Indicator OS = Standard OZ = Zero Rated OE = Exempt OO = Outside Scope

# Annexe 4.1

2023/24 Budget Proposed including Additional Yield adjustments £ £

		Unit of Charge	VAT Indicator	Existing Charge	Proposed Charge	% Increase	Expla
				£	£		
Tennis							
Seniors Per Court	Waverley set	Hour	OS	11.20	11.80	5.4%	
Juniors Per Court	Waverley set	Hour	OS	9.00	9.50	5.6%	
(Up to 6pm Monday to Friday)							
Colleges/Businesses Seniors	Waverley set	Hour	OS	12.40	13.00	4.8%	
Athletics							
Athletics at Woolmer Hill Sports Ground, Haslemere	Waverley set	Year	OE	902.70	943.40		Artificial track maintained by
Outdoor Keep Fit Groups							
One off use	Waverley set	Session	OS	18.00	18.90	5.0%	
Once a week, 1-2-1 tuition	Waverley set	Annual Charge	OS	91.00	95.10	4.5%	
Multiple sessions each week, 1-2-1 tuition	Waverley set	Annual Charge	OS	180.80	189.00	4.5%	
Once a week, group tuition	Waverley set	Annual Charge	OS	180.80	189.00	4.5%	
Multiple sessions each week, group tuition	Waverley set	Annual Charge	OS	361.60	377.90	4.5%	
Outdoor Fitness Camp Note:							
Reinstatement fees may be charges if damaged is caused by				Dependent	Dependent on		
training on the sports pitches.	Waverley set	Per Incident		on amount of litter/ damage	amount of litter/ damage		
Littering/Vandalism Charge							
				Dependent	Demendenten		
Should sports clubs/trainers etc litter of damage our facilities, they may be liable for costs associated with rectifying issues	Waverley set	Per Incident		on amount of litter/ damage	Dependent on amount of litter/ damage		
Shottermill Cemetery, Haslemere							
Interment Fees - Earth Grave							
First Burial in Grave Space - 8ft	Waverley set	per Grave	00	959.20	1,002.40	4.5%	
Subsequent Burials	Waverley set	per Grave	00	855.70	894.30	4.5%	
Child - 0-16 years	Waverley set	per Grave	00	No Charge	No Charge		
Ashes	Waverley set	per Grave	00	430.60	450.00	4.5%	
Ashes - Child 0-16 years	Waverley set	per Grave	00	-	No Charge		
Non-Residents of the Parish	Waverley set	per Grave	00	Fees + 100%	Fees + 100%		

VAT Indicator OS = Standard OZ = Zero Rated OE = Exempt OO = Outside Scope

# Annexe 4.1

planatory Notes

2023/24 Budget Proposed including Additional Yield adjustments £ £

ck provided and by Athletics Club

		Unit of Charge	VAT Indicator	Existing Charge	Proposed Charge	% Increase	Exp
				£	£		
Exclusive Right of Burial							
Purchase of Grave Space							
Earth Grave	Waverley set	per Grave	00	1,776.70	1,856.70	4.5%	
Earth Grave - child 0-16 years	Waverley set	per Grave	00	610.40	637.90	4.5%	
Cremation Section	Waverley set	per Grave	00	610.40	637.90	4.5%	
Non-Residents of the Parish	Waverley set	per Grave	00	Fees + 100% F	ees + 100%		
Transfer of exclusive grant of right of burial	Waverley set	per Grave	00	71.60	74.90	4.6%	
Memorial Rights							
(Grave Space must be purchased)							
Head Stone (maximum height 5')	Waverley set	per Grave	00	176.60	184.60	4.5%	
Kerb Stone (maximum 7'x 3'6")	Waverley set	per Grave	00	239.80	250.60	4.5%	
cross or other monument not over	Waverley set	per Grave					
2' high x 1'6"	Waverley set	per Grave					
Added Inscription after first	Waverley set	per Grave	00	119.90	125.30	4.5%	
Non-Residents of the Parish	Waverley set	per Grave	00	Fees + 100% F	ees + 100%		
Administration							
Discretionary Fee	Waverley set		00	70.90	74.10	4.5%	

2023/24 Budget including adjustments	Proposed Additional Yield				
f	£				
- 13,498	610				

		Unit of Charge	VAT Indicator	Existing Charge	Proposed Charge	% Increase Explanatory Notes	2023/24 Budget including adjustments	Proposed Additional Yield
				£	£		£	£
Finance								
Summons Costs								
Council Tax								
on issue of summons	Break Even	Per Summons	00	107.10	107.10	0.0% }	) (	0 0
on granting of liability order (further charge)	Break Even	Per Summons	00	3.10	3.10	0.0% The fees are determined after consultation with the		
Business Rates						the Surrey Magistrates'		
on issue of summons	Break Even	Per Summons	00	132.60	132.60	0.0% Courts Committee.	(	) 0
on granting of liability order (further charge)	Break Even	Per Summons	00	3.10	3.10	0.0% }		

		Unit of Charge	VAT Indicator	Existing Charge	Proposed Charge	% Increase	Explanatory Notes	2023/24 Budget including adjustments	Proposed Additional Yield
				£	£			£	£
Legal & Democratic Services									
Register of Electors									
Electronic Data	Statutory	Per 1,000 names or part	00	20.00	20.00	0.0%			
	Statutory	thereof on each register	00	1.50	1.50	0.0% (A fla	at rate fee is charged		
					-		a charge per 1,000		
Paper Data	Statutory	Per 1,000 names or part	00	10.00	10.00	0.0% nam	es on each register.)	2,000	0 0
	Statutory	thereof on each register	00	5.00	5.00	0.0%			
Democratic Representation									
Annual Charges for supply of Committee Agendas									
Meetings of Full Council	Waverley Set	Per Annum	OZ	50.60	52.90	4.5%			
Area Planning Committees (All)	Waverley Set	Per Annum	OZ	78.50	82.10	4.6%			
Individual Area Planning Committee	Waverley Set	Per Annum	OZ	39.30	41.10	4.6%			
Executive	Waverley Set	Per Annum	OZ	78.70	82.30	4.6%			
Others	Waverley Set	Per Annum	OZ	39.30	41.10	4.6%			0 0
Other Charges									
Copies of Committee Documents	Waverley Set	Per Copy	OS	11.30	11.90	5.3%			
Freedom of Information/ Environmental Informaiton Regulations	Waverley Set	per Enquiry		By E Arrangement	y Arrangement				_
Proof of Life Certificates	Waverley Set		00	42.70	44.70	4.7%			0 0

		Unit of Charge	VAT Indicator	Existing Charge	Proposed Charge	% Increase	Explanatory Notes	2023/24 Budge including adjustments	Additional Yield
Organisational Development				£	£			£	£
Corporate Management									
Sale of Annual Financial Report	Waverley Set	Per Copy	OZ	12.90	13.50	4.7%			0 0
Sale of Annual Budget	Waverley Set	Per Copy	OZ	12.90	13.50	4.7%			

VAT Indicator OS = Standard OZ = Zero Rated OE = Exempt OO = Outside Scope

	Unit of Charge	VAT Indicator	Existing Charge	Proposed Charge	% Increase	Explanatory Notes	2023/24 Budget including adjustments	Proposed Additional Yield
			£	£			£	£
Planning Development								
Development Central							1 120 010	) statutony

### **Development Control**

Planning Application Fees	Statutory	Various	00	Various	Various	0.0%
Supply of Weekly Lists of Planning Applications	Waverley Set	Per Annum	OZ	255.10	266.60	4.5%
Search and Photocopying						
Copies of documents (general)	Waverley Set	First page £1.00	OS	1.40	) 1.50	7.1%
Decision notices and other standard documents	Mayorlay Cat	Der Conu	00	23.40	24.50	4.7%
A0	Waverley Set	Per Copy	00 05	30.50		4.7% 4.6%
AU A1 Plans / Dyeline Copies	Waverley Set Waverley Set	Per Copy Per Copy	OS OS	25.60		4.6% 4.7%
A2	Waverley Set	Per Copy	OS	17.40		4.7%
A3	Waverley Set	Per Copy	OS	13.10		4.6%
A4	Waverley Set	Per Copy	OS	9.30		5.4%
High Hedges	Waverley Set	Per Property (Minimum Charge)	00	578.80	604.90	4.5%
Listed Building & Conservation Area Advice						
- Phone call or email advice						
- Up to 30 min site visit and short note or written advice	Waverley Set		OS	56.70	59.30	4.6%
- Up to 45 min site visit and short note or written advice	Waverley Set		OS	113.40	118.60	4.6%
<ul> <li>Up to an hour site visit and formal written advice</li> </ul>	Waverley Set		OS	283.40	296.20	4.5%
- Up to 1hr30 mins site visit and formal written advice	Waverley Set		OS	567.90	593.50	4.5%
Tree Advice	Waverley Set		OS	53.00	replaced by new char	ges below
Householder	Waverley Set		OS	150.00	156.80	4.5%
1-9 Dwellings	Waverley Set		OS	350.00	365.80	4.5%
10-49 Dwellings	Waverley Set		OS	500.00	522.50	4.5%
50 + Dwellings/Commercial	Waverley Set		OS	1,000.00	1,045.00	4.5%
Officer call outs for site visits / meetings / utility meetings	Waverley Set		OE	200.00	209.00	4.5%

# Annexe 4.1

1,129,010 statutory update shown in MTFP

Unit of Charge	VAT Indicator	Existing Charge	Proposed Charge	% Increase	E

£ £

#### **Pre-Application Charges**

(charges shown inclusive of VAT)

Levels of service	Included
Bronze	30 min "surgery" meeting with officer for a single application to receive a brief bullet pointed response
Silver - post refusal	Silver would then be required if the appt/ surgery was booked post refusal with the same deliverables
Silver	To review plans. Will include a site visit and a brief written response will be collated afterwards within
Gold	More time to discuss the application (to be agreed on initial review by the officer), site visit and full
Platinum/ PPA	This service is for very large projects and the fee you'll pay depends on your individual case. You need
	(Charles and a standard state and state and the state and the state and the state and the state of the state

\* Any additional deemed necessary by the allocated officer and agreed with applicant will be charged by the hour thereafter.

#### **Residential Developments**

#### Bronze service

Use this service to:

- get advice

- check for planning constraints

Householder	120.00	125.00	4.2%
Joint planning and listed building minor alterations advice	233.00	243.00	4.3%
Joint planning and listed building householder extensions advice	403.00	420.00	4.2%
Joint planning, listed building large projects and prospective owners advice	688.00	720.00	4.7%
1 dwelling	450.00	475.00	5.6%
2-9 dwellings	900.00	950.00	5.6%

#### Silver service

Use this if you want to make a small development. The case officer will visit the site and make written comments within 6 weeks. As part of this service we will consult a conservation or tree officer if required.

1 dwelling and other development	251.00	265.00	5.6%
Householder	269.00	285.00	5.9%
1 dwelling	750.00	785.00	4.7%
2-9 dwellings	1,335.00	1,400.00	4.9%

\*This level of service also covers advice given post refusal or resubmission of a Bronze level pre-application, with the same deliverables as the bronze service with additional time given to the case officer in order for them to familiarise themselves with the rejected application or resubmitted pre-application

### Annexe 4.1

2023/24 Budget Proposed including Additional Yield adjustments £ £ 183,500 8,260

	Unit of Charge	VAT Indicator	Existing Charge	Proposed Charge	% Increase	E
			£	£		
<u>Gold service</u>						

Use this if you want more time to discuss your application, or for larger developments. A case officer will visit the site and arrange a meeting with you. As part of this service we will consult a conservation or tree officer if required. You will receive written feedback within 8 weeks. You can book extra meetings if the case officer deems it necessary, an additional charge will be incurred.

1 dwellings	1,100.00	1,150.00	4.5%		
2-9 dwellings	1,665.00	1,740.00	4.5%		
10-49 dwellings	bespoke price on application				
50-100 dwellings	bespoke price on application				
100-250 dwellings	bespoke price on application				
250+ dwellings	bespoke price on application				

### Platinum service

This service is for large projects and the fee you'll pay depends on your individual case. A non-refundable £500 deposit will need to be paid before a meeting can be arranged to discuss your requirements in detail. From this meeting we will arrange a timeframe and fee for our services. External and internal consultations may be required.

#### Commercial

This service covers all commercial developments.

All bespoke prices incur a £500 non-refundable deposit which must be paid prior to any meetings being booked or written advice being given. Concessions apply to local businesses relocating within Waverley or wishing to extend or alter their existing commercial premises.

#### Bronze service

up to 250 sq. metres	443.00	463.00	4.5%		
over 250 sq. metres	bespoke price on application				

Silver service

up to 250 sq. metres	885.00	924.90	4.5%			
over 250 sq. metres	bespoke price on application					

#### Gold service

over 250 sq. metres	bespoke price on application

### Platinum service

over 250 sq. metres

bespoke price on application

### Annexe 4.1

5 2023/24 Budget Proposed including Additional Yield adjustments £ £

Unit of Charge	VAT	Existing	Proposed	% Increase		
	Indicator	Charge	Charge			

### £

£

### **Other Charges**

Non-commercial, equine, commercial	238.00	248.80	4.5%			
Research fee	price on applic price on application*					
Validation	price on applic price	price on applic price on application*				
Development Control Consultative Forum	Starting from £ Start	Starting from £ Starting from £5,000.00*				

\* price to assessed on application dependant on complexity of requirements

### Listed Building & Conservation Area Advice

Up to 30 min site visit and short note or written advice	57.00	59.60	4.6%
Up to 45 min site visit and short note or written advice	113.00	118.10	4.5%
Up to an hour site visit and formal written advice	283.00	295.80	4.5%
Up to 1hr30 mins site visit and formal written advice	568.00	593.60	4.5%
Charging for meetings as part of application	116.00	121.30	4.6%

### **Hourly Rates**

Any requests that fall outside of the above fees will be subject to the below hourly rates

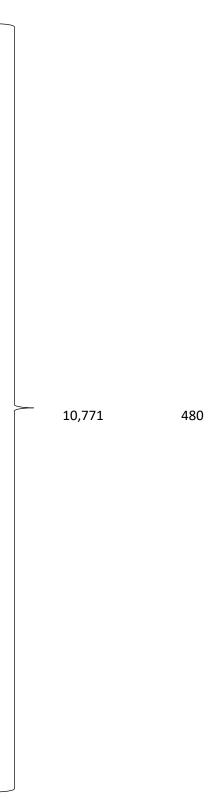
Post	Hourly Rate	Hourly Rate	
Head of Service	86.00	89.90	4.5%
Area Team Leader	60.00	62.70	4.5%
Principal Planning Officer	56.00	58.60	4.6%
Senior Planning Officer	48.00	50.20	4.6%
Planning Officer	43.00	45.00	4.7%
Planning Technician	33.00	34.50	4.5%

### Annexe 4.1

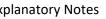
2023/24 Budget Proposed including Additional Yield adjustments £ £

		Unit of Charge	VAT Indicator	Existing Charge	Proposed Charge	% Increase	Explanatory Notes	2023/24 Budget including adjustments	Proposed Additional Yield
				£	£			£	£
Regeneration & Planning Policy									
Other Planning Services									
2002 Local Plan document (no maps)	Waverley Set	Per Copy	OZ	23.40	24.50	4.7%			
Local Plan Part 1 (February 2018) (including maps)	Waverley Set	Per Copy	OZ	57.80	60.50	4.7%			
(Maps only)	Waverley Set	Per Copy	OZ	32.70	34.20	4.6%			
Self Build and Custom Housebuilding Register - Entry to the Register	Waverley Set	Per application	00	34.90	36.50	4.6%		- 1	0
- Fee to remain on Register (applies from 31st October 2018)	Waverley Set	Per Annum	00	17.40	18.20	4.6%			

		Unit of Charge	VAT Indicator	Existing Charge	Proposed Charge	% Increase	Explanatory Notes	2023/24 Budget Proposed including Additional Yield
				£	£			adjustments £ £
Regulatory Services								
Houses in Multiple Occupation (HMO)								
Five yearly - per property (new application)	Break Even		00	724.90	757.60	4.5%		
Five yearly - per property (renewal)	Break Even		00	637.70	666.40	4.5%		
Additional charge for 11-15 units of accommodation	Break Even			27.30	28.60	4.8%		
Additional charge for each unit of accommodation at	oove 15 Break Even			10.90	11.40	4.6%		
Caravan Site Licence Fees								
Site Licence Applications			00					
No. of pitches	1 - 5 Break Even			536.30	560.50	4.5%		
	6 - 24 Break Even			564.60	590.10	4.5%		
	25 - 99 Break Even			622.40	650.50	4.5%		
Site Licence Variations			00					
No. of pitches	1 - 5 Break Even			341.20	356.60	4.5%		
	6 - 24 Break Even			355.30	371.30	4.5%		
	25 - 99 Break Even			383.70	401.00	4.5%		
Licence Transfer	All Break Even			171.10	178.80	4.5%		10,771 480
Annual Fee	1 - 5 Break Even			65.40	68.40	4.6%		
	6 - 24 Break Even			130.80	136.70	4.5%		
	25 - 99 Break Even			261.60	273.40	4.5%		
Five yearly - per property (new application)	Break Even		00	724.90	757.60	4.5%		
Five yearly - per property (renewal)	Break Even		00	637.70	666.40	4.5%		
Deposit of site rules	1 - 5 Break Even			32.70	34.20	4.6%		
	6 - 24 Break Even			32.70	34.20	4.6%		
	25 - 99 Break Even			32.70	34.20	4.6%		
Property Inspections								
Property Inspections for Immigration/	Prook Even		05	187.50	106 00	A E0/		
Foreign Office/Visa Application purposes	Break Even		OS	02.701	196.00	4.5%		
Officer time for works in default	Break Even	Per Hour	00	65.40	68.40	4.6%		
Officer time for Housing Act enforcement	Break Even	Per Hour	00	65.40	68.40	4.6%		




		Unit of Charge	VAT Indicator	Existing Charge	Proposed Charge	% Increase Expl	an
Environmental Health				£	£		
Food							
Surrender Certificates for Unfit Food	Waverley Set		OS	204.00	213.20	4.5%	
Export Certificates for Food	Waverley Set		OS	204.00	213.20	4.5%	
Statement of Fact	Waverley Set		OS	204.00	213.20	4.5%	
Premises Endorsement For Export	Waverley Set			114.00	119.20	4.6%	
Re-visits for Food Hygiene Rating	Waverley Set			223.00	233.10	4.5%	
Private Water Supply							
Risk Assessments	Statutory	Per Request	OS	192.00	200.70	4.5%	
	Statutory	+ Per Hour		66.00	69.00	4.5%	
Sampling	Statutory	Per Request	OS	72.00	75.30	4.6%	
	Statutory			61.00	63.80	4.6%	
Investigations	Statutory	Per Hour	OS	72.00	75.30	4.6%	
Authorisations	Statutory	Per Request	OS	116.00	121.30	4.6%	
	Statutory	+ Per Hour		61.00	63.80	4.6%	
Analysis (plus laboratory fees)	Statutory	Per Request	OS	28.00	29.30	4.6%	
Animal Control							
Stray Dogs	Statutory	Per Occasion	00	25.00	25.00	0.0%	
Collection and call out charge*	Waverley set		OS	76.00	79.50	4.6%	
<u>Rats and Mice</u> Domestic (max 2 vists)#	Waverley Set	Per Treatment	: OS	93.00	97.20	4.5%	
Domestic - Survey	Waverley Set	Per freatment	OS OS	95.00 96.00	97.20 100.40	4.5%	
Reduced Charge (max 2 visits) *	Waverley Set		OS	78.00	81.60	4.6% £15 discount	
Reduced Charge Survey *	Waverley Set		OS	81.00	84.70	4.6% £15 discount	
	wavency set		00	01.00	04.70		
Wasps							
Domestic (1 visit)	Waverley Set	Per Visit	OS	81.60	85.30	4.5%	
Domestic - Survey	Waverley Set		OS	96.00	100.40	4.6%	
Reduced Charge (1 visit) *	Waverley Set	Per Visit	OS	66.60	70.30	5.6% £15 discount	
Reduced Charge Survey *	Waverley Set		OS	81.00	85.40	5.4% £15 discount	



2023/24 Budget	Proposed
including	Additional Yield
adjustments	
£	£








40

		Unit of Charge	VAT Indicator	Existing Charge	Proposed Charge	% Increase	Explar
				£	£		
Insects - fleas, bedbugs, moths etc			0.0	100.00		4.60/	
Fleas (up to 3 bed, max 2 visits)	Waverley Set	Per Visit	OS	138.00	144.30	4.6%	
Reduced charge (up to 3 bed, max 2 visits)*	Waverley Set	Per Visit	OS	123.00	129.30		5 discount
Fleas (4 bed, max 2 visits)	Waverley Set	Per Visit	OS	192.00	200.70	4.5%	
Reduced charge (4 bed, max 2 visits)*	Waverley Set	Per Visit	OS	177.00	185.70		5 discount
Fleas (5 bed, max 2 visits)	Waverley Set	Per Visit	OS	246.00	257.10	4.5%	
Reduced charge (5 bed, max 2 visits)*	Waverley Set	Per Visit	OS	231.00	242.10		5 discount
Bed Bugs (up to 3 bed, max 3 visits)	Waverley Set	Per Visit	OS	180.00	188.10	4.5%	
Reduced charge (up to 3 bed, max 3 visits)*	Waverley Set	Per Visit	OS	165.00	173.10		5 discount
Bed Bugs (4 bed, max 3 visits)	Waverley Set	Per Visit	OS	234.00	244.60	4.5%	
Reduced charge (4 bed, max 3 visits)*	Waverley Set	Per Visit	OS	219.00	229.60		5 discount
Bed Bugs (5 bed, max 3 visits)	Waverley Set	Per Visit	OS	288.00	301.00	4.5%	
Reduced charge (5 bed, max 3 visits)*	Waverley Set	Per Visit	OS	273.00	286.00		5 discount
Bed Bugs (6 bed, max 3 visits)	Waverley Set	Per Visit	OS	342.00	357.40	4.5%	
Reduced charge (6 bed, max 3 visits)*	Waverley Set	Per Visit	OS	327.00	342.40	4.7% £1	5 discount
Cockroaches (up to 3 bed, max 2 visits)	Waverley Set	Per Visit	OS	180.00	188.10	4.5%	
Reduced charge (up to 3 bed, max 2 visits)*	Waverley Set	Per Visit	OS	165.00	173.10	4.9% £1	5 discount
Cockroaches (4 bed, max 2 visits)	Waverley Set	Per Visit	OS	234.00	244.60	4.5%	
Reduced charge (4 bed, max 2 visits)*	Waverley Set	Per Visit	OS	219.00	229.60	4.8% £1	5 discount
Cockroaches (5 bed, max 2 visits)	Waverley Set	Per Visit	OS	288.00	301.00	4.5%	
Reduced charge (5 bed, max 2 visits)*	Waverley Set	Per Visit	OS	273.00	286.00	4.8% £1	5 discount
Cockroaches (6 bed, max 2 visits)	Waverley Set	Per Visit	OS	342.00	357.40	4.5%	
Reduced charge (6 bed, max 2 visits)*	Waverley Set	Per Visit	OS	327.00	342.40	4.7% £1	5 discount
Cluster Flies (1 visit, no warranty)	Waverley Set	Per Visit	OS	240.00	250.80	4.5%	
Reduced charge (1 visit , no warranty)*	Waverley Set	Per Visit	OS	225.00	235.80	4.8% £1	5 discount
Carpet Moths (1 visit)	Waverley Set	Per Visit	OS	192.00	200.70	4.5%	
Reduced charge (1 visit)*	Waverley Set	Per Visit	OS	177.00	185.70	4.9% £1	5 discount
Pharoah's Ants (survey for quotation to treat)	Waverley Set	Per Visit	OS	96.00	100.40	4.6%	
Reduced charge (Survey for quotation to treat)*	Waverley Set	Per Visit	OS	81.00	85.40	5.4% £1	5 discount
Charge for missed appointment	Waverley Set	Per Visit	OS	60.00	62.70	4.5%	
Reduced Charge missed appointment				45.00	47.70	6.0% £1	5 discount


The reduced charge will apply to those who can demonstrate to be in receipt of Income Support, Housing Benefit, Council Tax Relief (other than sole occupancy relief) or Disability Working Allowance or Disability Living Allowance.

### Annexe 4.1



			Unit of Charge	VAT Indicator	Existing Charge	Proposed Charge	% Increase	Exp
					£	£		
Licences								
Animal Welfare								
Boarding for Cats	and Dogs - Kennels							
	Part A (Application and Renewal Fee)	Break even service			434.00	453.00	4.4%	
	Part B (Grant Fee)	Break even service		_	340.00	355.30	4.5%	
	Total Fee	Break even service			774.00	808.30	4.4%	
Boarding for Dogs	s - Home Boarding							
0 0	Part A	Break even service			377.00	394.00	4.5%	
	Part B	Break even service			340.00	355.30	4.5%	
	Total Fee	Break even service		-	717.00	749.30	4.5%	
Boarding for Dogs	s - Dav Care							
	Part A	Break even service			434.00	453.00	4.4%	
	Part B	Break even service			340.00	355.30	4.5%	
	Total Fee	Break even service		-	774.00	808.30	4.4%	
Breeding Dogs(ex	rcl vet fee)							
51000118 5085(0)	Part A	Break even service			377.00	394.00	4.5%	
	Part B	Break even service			340.00	355.30	4.5%	
	Total Fee	Break even service		-	717.00	749.30	4.5%	
Hiring Horses (exc	cl vet fee)							
1 - 8 horses	Part A	Break even service			434.00	453.00	4.4%	
	Part B	Break even service			368.00	387.00	5.2%	
	Total Fee	Break even service		-	802.00	840.00	4.7%	
9 - 15 horses	Part A	Break even service			519.00	543.00	4.6%	
	Part B	Break even service			368.00	384.60	4.5%	
	Total Fee	Break even service		-	887.00	927.60	4.6%	
Over 15 horses	Part A	Break even service			598.00	625.00	4.5%	
	Part B	Break even service			368.00	384.60	4.5%	
	Total Fee	Break even service		-	966.00	1,009.60	4.5%	
Selling Animals as	S Pets Part A	Break even service			377.00	394.00	4.5%	
	Part B	Break even service			340.00	355.30	4.5%	
	Total Fee	Break even service		-	717.00	749.30	4.5%	
					/1/.00	743.30	4.370	

2023/24 Budget Proposed including Additional Yield adjustments £ £



		Unit of Charge	VAT Indicator	Existing Charge	Proposed Charge	% Increase	Exp
				£	£		
Exhibition of Animals							
Part A	Break even service			377.00	394.00	4.5%	
Part B	Break even service			340.00	355.30	4.5%	
Total Fee	Break even service			717.00	749.30	4.5%	
Dangerous Wild Animals	Break even service	2-yearly	00	229.00	239.40	4.5%	
Zoos	Break even service	4-yeary	00	1,199.00	1,253.00	4.5%	
For each additional activity (to the main activity) the fee is half	the standard application	on and grant fee.					
Each additional inspection/visit	Break even service			170.00	178.00	4.7%	
Each advisory visit	Break even service			170.00	178.00	4.7%	
Variation to the licence (inclusive of one visit)	Break even service			227.00	237.30	4.5%	
Re-evaluation of rating (inclusive of one visit)	Break even service			227.00	237.30	4.5%	
Variations to reduce licensable activities/numbers of animals	Break even service			85.00	88.90	4.6%	
Transfer due to death of licensee	Break even service			85.00	88.90	4.6%	
Other							
Cosmetic Piercing, Electrolysis, Acupuncture	Break even service	per premise	00	225.00	235.20	4.5%	
Cosmetic Piercing, Electrolysis, Acupuncture	Break even service	per person	00	225.00	235.20	4.5%	
Cosmetic Piercing, Electrolysis, Acupuncture	Break even service	combined fee for premises and personal licence	00	327.00	341.80	4.5%	
Tattooing	Break even service	per premise	00	247.00	258.20	4.5%	
Tattooing	Break even service	per person	00	247.00	258.20	4.5%	
Tattooing	Break even service	combined fee for premises and personal licence	00	354.00	370.00	4.5%	
Semi-permanent skin colouring	Break even service	, per premises	00	247.00	258.20	4.5%	
Semi-permanent skin colouring	Break even service	per person	00	247.00	258.20	4.5%	
Semi-permanent skin colouring	Break even service	combined fee for premises and personal licence	00	354.00	370.00	4.5%	

2023/24 Budget including adjustments £	Proposed Additional Yield £
- 157,211	breakeven recalculation
	including adjustments £

		Unit of Charge	VAT Indicator	Existing Charge	Proposed Charge	% Increase	Exp
				£	£		
Street Trading							
a) Sole Trader	Break even service	Annual	00	410.00	430.00	4.9%	
b) Schedule 2 event - up to 50 traders	Break even service	Annual	00	528.00	551.80	4.5%	
c) Schedule 2 event - 51 or more traders	Break even service	Annual	00	542.00	566.40	4.5%	
d) Schedule 2 event - up to 50 traders	Break even service	Single Event	00	481.00	502.70	4.5%	
e) Schedule 2 event - 51 or more traders	Break even service	Single Event	00	495.00	519.00	4.8%	
Scrap Metal Dealers Licence							
a) Site - new application	Break even service		00	528.00	551.80	4.5%	
b) Site - renewal	Break even service		00	303.00	316.70	4.5%	
c) Site to collectors - variation	Break even service		00	460.00	480.70	4.5%	
d) Collectors - new application	Break even service		00	483.00	504.80	4.5%	
e) Collectors - renewal	Break even service		00	258.00	269.70	4.5%	
f) Collectors to Site - variation	Break even service		00	528.00	551.80	4.5%	

### Please Note:

All of these fees are subject to consideration by the licensing regulatory committee of consultation responses.

VAT Indicator OS = Standard OZ = Zero Rated OE = Exempt OO = Outside Scope

# Annexe 4.1

xplanatory Notes

2023/24 Budget Proposed including Additional Yield adjustments <u>£</u><u>£</u>

# Proposed Car Parking Fees 2024/25

																					1	0.5		
	Number of			2 Hours		3 Hours		4 Hours		5 hours		6 hours		7 hours		8 hours		9 Hours		10 Hours	H	lours		
	Car Park	1 Hour Current	1 Hour -	Current	2 Hour -	Current	3 Hour -	Current	4 Hour -	Current	5 Hour -	Current	6 Hour -	Current	7 Hour -	Current	8 Hour -	Current	9 Hour -	Current	10 Hour - 🛛	Current	10.5 Hour -	Evening
	Spaces	Charge	Proposed	Charge	Proposed	Charge	Proposed	Charge	Proposed	Charge	Proposed	Charge	Proposed	Charge	Proposed	Charge	Proposed	Charge	Proposed	Charge	Proposed C	Charge	Proposed	(6-10pm)
Farnham																								
Leisure Centre	47	£0.80	£0.90	£1.60	£1.90	£3.00	£3.50	£4.20	£5.00	£5.00	£5.90	£5.00	£5.90	£5.00	£5.90	£5.00	£5.90	£5.00	£5.90	£5.00	£5.90	£6.00	£7.10	
Upper Hart	325	£0.80	£0.90	£1.60	£1.90	£2.80	£3.30	£3.60	£4.30	£4.50	£5.30	£8.00	£9.40	£8.00	£9.40	£8.00	£9.40	£8.00	£9.40	£8.00	£9.40	£10.00	£11.80	
Lower Hart	236	£1.10	£1.30	£2.20	£2.60	£3.60	£4.30	£5.00	£5.90	£6.50	£7.70	£8.00	£9.40	£10.00	£11.80	£13.00	£15.40	£16.00	£18.90	£20.00	£23.60	£22.00	£26.00	£2.00
Central	268	£1.10	£1.30	£2.20	£2.60	£3.60	£4.30	£5.00	£5.90	£6.50	£7.70	£8.00	£9.40	£10.00	£11.80	£13.00	£15.40	£16.00	£18.90	£20.00	£23.60	£22.00	£26.00	£2.00
St James	83	£0.80	£0.90	£1.60	£1.90	£3.00	£3.50	£4.20	£5.00	£5.00	£5.90	£5.00	£5.90	£5.00	£5.90	£5.00	£5.90	£5.00	£5.90	£5.00	£5.90	£6.00	£7.10	
Waggon Yard	236	£0.80	£0.90	£1.60	£1.90	£2.80	£3.30	£3.60	£4.30	£4.50	£5.30	£8.00	£9.40	£8.00	£9.40	£8.00	£9.40	£8.00	£9.40	£8.00	£9.40	£10.00	£11.80	
Brightwells Yard (New Charge)	182	£1.10	£1.30	£2.20	£2.60	£3.60	£4.30	£5.00	£5.90	£6.50	£7.70	£8.00	£9.40	£10.00	£11.80	£13.00	£15.40	£16.00	£18.90	£20.00	£23.60	£22.00	£26.00	£2.00
South Street -Max 4 hrs	210	£1.10	£1.30	£2.20	£2.60	£3.60	£4.30	£5.00	£5.90															£2.00
Riverside 1	59	£0.80	£0.90	£1.60	£1.90	£3.00	£3.50	£4.20	£5.00	£5.00	£5.90	£5.00	£5.90	£5.00	£5.90	£5.00	£5.90	£5.00	£5.90	£5.00	£5.90	£6.00	£7.10	
Riverside 2	95	£0.80	£0.90	£1.60	£1.90	£3.00	£3.50	£4.20	£5.00	£5.00	£5.90	£5.00	£5.90	£5.00	£5.90	£5.00	£5.90	£5.00	£5.90	£5.00	£5.90	£6.00	£7.10	
Riverside 3	197	£0.80	£0.90	£1.60	£1.90	£3.00	£3.50	£4.20	£5.00	£5.00	£5.90	£5.00	£5.90	£5.00	£5.90	£5.00	£5.90	£5.00	£5.90	£5.00	£5.90	£6.00	£7.10	
Godalming																								
Queen Street	53	£0.80	£0.90	£1.60	£1.90	£2.80	£3.30	£3.60	£4.30	£4.50	£5.30	£8.00	£9.40	£8.00	£9.40	£8.00	£9.40	£8.00	£9.40	£8.00	£9.40	£10.00	£11.80	£2.00
Mill Lane	33	£1.10	£1.30	£2.20	£2.60	£3.60	£4.30	£5.00	£5.90	£6.50	£7.70	£8.00	£9.40	£10.00	£11.80	£13.00	£15.40	£16.00	£18.90	£20.00	£23.60	£22.00	£26.00	£2.00
North Street	35	£0.80	£0.90	£1.60	£1.90	£6.00	£7.10	£6.00	£7.10	£6.00	£7.10	£6.00	£7.10	£6.00	£7.10	£6.00	£7.10	£6.00	£7.10	£6.00	£7.10	£6.00	£7.10	
Station Lane Milford	32	£0.20	£0.20	£0.20	£0.20	£1.60	£1.90	£1.60	£1.90	£1.60	£1.90	£1.60	£1.90	£1.60	£1.90	£1.60	£1.90	£1.60	£1.90	£1.60	£1.90	£1.60	£1.90	
Mint Street	32	£1.10	£1.30	£2.20	£2.60	£3.60	£4.30	£5.00	£5.90	£6.50	£7.70	£8.00	£9.40	£10.00	£11.80	£13.00	£15.40	£16.00	£18.90	£20.00	£23.60	£22.00	£26.00	£2.00
South Street	60	£1.10	£1.30	£2.20	£2.60	£3.60	£4.30	£5.00	£5.90	£6.50	£7.70	£8.00	£9.40	£10.00	£11.80	£13.00	£15.40	£16.00	£18.90	£20.00	£23.60	£22.00	£26.00	£2.00
Crown Court	300	£1.10	£1.30	£2.20	£2.60	£3.60	£4.30	£5.00	£5.90	£6.50	£7.70	£8.00	£9.40	£10.00	£11.80	£13.00	£15.40	£16.00	£18.90	£20.00	£23.60	£22.00	£26.00	
Croft Road	63	£0.80	£0.90	£1.60	£1.90	£2.80	£3.30	£3.60	£4.30	£4.50	£5.30	£8.00	£9.40	£8.00	£9.40	£8.00	£9.40	£8.00	£9.40	£8.00	£9.40	£10.00	£11.80	
Meadrow	50	£0.80	£0.90	£1.60	£1.90	£3.00	£3.50	£4.20	£5.00	£5.00	£5.90	£5.00	£5.90	£5.00	£5.90	£5.00	£5.90	£5.00	£5.90	£5.00	£5.90	£6.00	£7.10	
Council Offices (sat only)		£0.80	£0.90	£1.70	£2.00	£4.40	£5.20	£4.50	£5.30	£5.40	£6.40	£6.50	£7.70	£7.50	£8.90	£8.70	£10.30	£10.00	£11.80	£11.00	£13.00	£12.00	£14.20	
Haslemere																								
High Street	143	£1.10	£1.30	£2.20	£2.60	£3.60	£4.30	£5.00	£5.90	£6.50	£7.70	£8.00	£9.40	£10.00	£11.80	£13.00	£15.40	£16.00	£18.90	£20.00	£23.60	£22.00	£26.00	£2.00
Chestnut Avenue	130	£0.80	£0.90	£1.60	£1.90	£2.80	£3.30	£3.60	£4.30	£4.50	£5.30	£8.00	£9.40	£8.00	£9.40	£8.00	£9.40	£8.00	£9.40	£8.00	£9.40	£10.00	£11.80	
Tanners Lane	46	£0.80	£0.90	£1.60	£1.90	£3.00	£3.50	£4.20	£5.00	£5.00	£5.90	£5.00	£5.90	£5.00	£5.90	£5.00	£5.90	£5.00	£5.90	£5.00	£5.90	£6.00	£7.10	
Weydown Road (Saturday)	195	£0.80	£0.90	£1.60	£1.90	£6.00	£7.10	£6.00	£7.10	£6.00	£7.10	£6.00	£7.10	£6.00	£7.10	£6.00	£7.10	£6.00	£7.10	£6.00	£7.10	£6.00	£7.10	
Weydown Road		£0.80	£0.90	£1.60	£1.90	£3.20	£3.80	£3.20	£3.80	£3.20	£3.80	£3.20	£3.80	£3.20	£3.80	£3.20	£3.80	£3.20	£3.80	£3.20	£3.80	£3.20	£3.80	
Cranleigh																								
Stockland Square	210	£0.80	£0.90	£1.60	£1.90	£3.00	£3.50	£4.00	£4.70	£4.50	£5.30	£4.50	£5.30	£4.50	£5.30	£4.50	£5.30	£4.50	£5.30	£4.50	£5.30	£4.50	£5.30	
Village Way	303	£0.80	£0.90	£1.60	£1.90	£3.00	£3.50	£4.00	£4.70	£4.50	£5.30	£4.50	£5.30	£4.50	£5.30	£4.50	£5.30	£4.50	£5.30	£4.50	£5.30	£4.50	£5.30	
Snoxhall Fields	43	£1.0	£1.2	£1.0	£1.2	£1.0	£1.2	£1.0	£1.2															

		Unit of Charge	VAT Indicator	Existing Charge	Proposed Charge	% Increase	Explanatory Notes	2023/24 Budget including	Proposed Additional Yield
								adjustments	
Regulatory Services				£	£			£	£
Regulatory Services									
Hackney Carriage/Private Hire - Vehicles (not adapted) *									
New - Private Hire vehicle less than 4 years old	Break even service	Annual	00		317.00	new	*50% discount for adapted vehicles		
New - Hackney Carriage vehicle less than 4 years old	Break even service	Annual	00		317.00	new			
Renewal- Private Hire/Hackney Carriage vehicle	Break even service	Annual	00		317.00				
New/Renewal - Private Hire/Hackney Carriage vehicle includi	ing fu Break even service	Annual	00		420.00	new			
Hackney Carriage - Vehicles (not adapted)									
- less than 5 years old	Break even service	Annual	00	317.00	deleted				
- 5 years old and over - first 6 months	Break even service		00	317.00	deleted				
- 5 years old and over - second 6 months	Break even service		00	92.00	deleted				
Hackney Carriage - Vehicles (adapted)									
New - Private Hire vehicle less than 4 years old	Break even service		00		158.50	new			
- under 5 years old	Break even service	Annual	00	115.00	deleted				
<ul> <li>5 years old and over - first 6 months</li> </ul>	Break even service		00	115.00	deleted				
- 5 years old and over - second 6 months	Break even service		00	92.00	deleted				
Missed Appointments (Vehicle Test)	Break even service	Per Test	00	79.00	79.00	0.0%	6 £58 of reimbursement is to be paid		
Re-testing of vehicles following failure	Break even service	Per Test	OS	79.00	79.00	0.0%			
Private Hire - Operators - renewal	Break even service	5 years			182.00	new			
Private Hire - Operators - renewal (5 vehicles and less)	Break even service	5 years	00	136.00	deleted	TIE W			
Private Hire - Operators - renewal (more than 5 vehicles)	Break even service	5 years	00	192.00	deleted				
Private Hire - New Operators as a driver	Break even service	5 years	00	192.00	196.00	new			
Private Hire - New Operators (5 vehicles and less)	Break even service	5 years	00	163.00	deleted				
Private Hire - New Operators (more than 5 vehicles)	Break even service	5 years	00	214.00	deleted				
Private Hire - New Operators as a non-driver	Break even service	5 years	00		290.00	new			
Private Hire - New Operators (5 vehicles and less)	Break even service	, 5 years	00	241.00	deleted				
Private Hire -New Operators (more than 5 vehicles)	Break even service	5 years	00	292.00	deleted				
Private Hire - Vehicles (not adapted)		Annual							
- under 5 years old	Break even service	Annual	00	317.00	deleted				
- 5 years and over - first 6 months	Break even service	Annual	00	317.00	deleted				
- 5 years and over - second 6 months	Break even service		00	92.00	deleted				
			00	52.00	GUILLU				
Private Hire - Vehicles (adapted)									
- under 5 years old	Break even service	Annual	00	115.00	deleted			148,58	7 breakeven
- 5 years and over - first 6 months	Break even service		00	115.00	deleted				recalculation
<ul> <li>5 years and over - second 6 months</li> </ul>	Break even service		00	92.00	deleted				

		Unit of Charge	VAT Indicator	Existing Charge	Proposed Charge	% Increase	Explanatory Notes	2023/24 Budget including adjustments	Proposed Additional Yield
				£	£			£	£
Hackney carriage / private hire - New driver	Break even service	3 years	00	293.00	334.00		The fee includes Administration fee, 1 DBS, 1 Knowledge test, 1 Medical check, Grant of Driver Licence. Only the grant of licence fee is refundable.		
Administration Fee					61.00		not refundable once submitted		
DBS					137.00		not refundable once submitted		
Knowledge Test					107.00		not refundable once submitted		
Medical check					8.00		not refundable once submitted		
Grant/Issue of Driver Licence					21.00		refundable		
Hackney carriage / private hire licence renewal	Break even service	3 years	00	191.00	191.00		The fee includes Administration fee,		
							1 Medical check, Grant of Driver		
							Licence. Only the grant of licence fee		
Administration Fee	1				125.00		is refundable.		
Medical check					135.00 15.00		not refundable once submitted not refundable once submitted		
Grant/Issue of Driver Licence					41.00		refundable		
Hackney carriage / private hire - New driver	l Break even service	1 year	00	121.00	deleted		returidable		
Hackney carriage / private hire licence renewal	Break even service	1 year	00	78.00	deleted				
		1 year	00	, 0.00					
New Driver Application			00	108.00	deleted				
Knowledge test	Break even service	Per Test	00	79.00	91.00	15.2%			
Resit / non-attendance fee for Knowledge test	Break even service	Per Test	00	79.00	91.00	15.2%			
Surrender and replacement of Hackney Carriage /	Break even service		00	92.00	122.00	32.6%			
Private Hire Licence									
6 Month test (vehicles over 5 years)		Per Test	00	83.00	deleted				
Hackney Carriage and Private Hire									
- Replacement plate bracket	Break even service		OS	12.00	12.00	0.0%			
<ul> <li>New/Replacement plate &amp; window disc</li> </ul>	Break even service		OS	23.00	23.00	0.0%			
- Replacement driver's badge	Break even service		00	12.00	12.00	0.0%			
- Change of address	Break even service		OS	12.00	12.00	0.0%			
Transfer of P/H to H/C (new badge, knowledge test and admin)	Break even service		00	101.00	116.00	14.9%			
Door Stickers for Private Hire vehicles									
'- One sticker	Break even service			10.00	10.00	0.0%			
'- Two stickers	Break even service			20.00	20.00	0.0%			
Gambling Act 2005 - Including lotteries, permits, premises, etc		Various			ee website for vidual fees				

		Unit of Charge	VAT Indicator	Existing Charge	Proposed Charge	% Increase	Expla
				£	£		
Licensing Act 2003							
- Personal	Statutory Fee	New	00	37.00	37.00	0.0%	
- Premises	Statutory Fee	Initial/Variation	00	Various depen	ding on rateable		
- Premises: Sex Establishment	Break even servic	e om -according to RV	00	5,247.00	5,483.20	4.5%	
- Premises	Statutory Fee	Annual Fee	00	Various depen	ding on rateable		
- Premises	Statutory Fee	DPS Variations, etc	00	23.00	23.00	0.0%	
- Temporary Event Notice	Statutory Fee	Per Event	00	21.00	21.00	0.0%	
Data Barring Service (previously CRB)		Per Applicant	00	65.00	137.00	110.8%	
Please Note:							

Please Note:

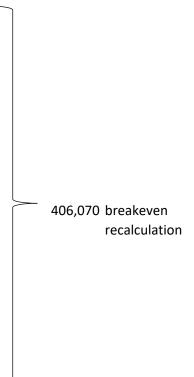
All of these fees are subject to consideration by the licensing regulatory committee of consultation responses.

VAT Indicator OS = Standard OZ = Zero Rated OE = Exempt OO = Outside Scope

# Annexe 4.3

xplanatory Notes 2023/24 Budget Proposed including Additional Yield adjustments £ £

		Unit of Charge	VAT Indicator	Existing Charge	Proposed Charge	% Increase	Explanatory Notes	2023/24 Budget Proposed including Additional Yield adjustments
				£	£			f f
Legal & Democratic Services								
Land Charges								
LLC1 Official Search	Break Even	Per Search	00	46.90	46.90	0.0%		
LLC1 additional parcel of land	Break Even	Per Parcel	00	5.50	5.50	0.0%		
Con29 (inc SCC)	Break Even	Per Search	OS	267.10	267.10	0.0%		
Con29 additional parcel of land	Break Even	Per parcel	OS	19.60	19.60	0.0%		
Full Land Charges Search (inc. SCC)	Break Even	Per Search	OS	314.00	314.00	0.0%		
Printed Part II								
- Enquiries Con290 listed	Break Even	per Enquiry	OS	19.60	19.60	0.0%		
- Each additional enquiry with Con 29	Break Even	per Enquiry	OS	30.10	30.10	0.0%		
- Each Additional Enquiry	Break Even	per Enquiry	00	25.10	25.10	0.0%		
								406,070 breakeven
								recalculation
Search single part of Register	Break Even	per Enquiry	00	4.40	4.40	0.0%		
Con 29	Break Even	per Question	OS	3.30	3.30	0.0%		
Search and Photocopying Legal	Break Even	Minimum	OS	17.40	17.40	0.0%		
Agreements, Searches etc.		Charge based						
-		upon 15-						
		minute unit						
Search and Photocopying A1 Plans/ Dyeline Copies	Break Even	Per Copy	OS	17.40	17.40	0.0%		



### <u>TABLE A</u> NEW DWELLING

New Dwelling 2024/	25						
Number of dwellings	Plan C	lans - Tharge nt 1 of 2)	Inspectio	Plans - on Charge nt 2 of 2)	Building Notice Charge/ Total Full Plans Charge		
	exc VAT	inc VAT	exc vat	inc vat	exc vat	inc vat	
1	£416.67	£500.00	£800.00	£960.00	£1,216.67	£1,460.00	
2	£516.67	£620.00	£1,116.67	£1,340.00	£1,633.33	£1,960.00	
3	£608.33	£730.00	£1,416.67	£1,700.00	£2,025.00	£2,430.00	
4	£716.67	£860.00	£1,725.00	£2,070.00	£2,441.67	£2,930.00	
5	£808.33	£970.00	£2,016.67	£2,420.00	£2,825.00	£3,390.00	

The above charge includes provision for a detached/attached domestic garage or carport per dwelling providing it is constructed at the same time as the dwelling.

Quotes will be provided for houses exceeding total floor area of 300m<sup>2</sup> or developments exceeding 5 dwellings.

Full Plans - Plan Charge is payable when the application is submitted, Inspection Charge is payable via invoice after the first inspection.

Building Notice - Inspections of building work only, plans are NOT checked and the fee is payable when the application is submitted.

### TABLE A NEW DWELLING

Annexe	4.3
--------	-----

Category	Description	Plan C	Plans - Charge nt 1 of 2)	Full Plans - Inspection Charge (Payment 2 of 2)		Building Notice Charge/ Total Full Plans Charge		
Single Store	y Extension (any floor level)	exc VAT	inc VAT	exc VAT	inc VAT	exc VAT	inc VAT	
1	Extension up to 10m <sup>2</sup>	£225.00	£270.00	£400.00	£480.00	£625.00	£750.00	
2	Between 11m <sup>2</sup> to 40m <sup>2</sup>	£225.00	£270.00	£641.67	£770.00	£866.67	£1,040.00	
3	Between 41m <sup>2</sup> to 100m <sup>2</sup>	£333.33	£400.00	£791.67	£950.00	£1,125.00	£1,350.00	
۲wo Storey	Extension	exc VAT	inc VAT	exc VAT	inc VAT	exc VAT	inc VAT	
4	Up to 40m²	£225.00	£270.00	£741.67	£890.00	£966.67	£1,160.00	
5	Between 41m <sup>2</sup> to 100m <sup>2</sup>	£333.33	£400.00	£991.67	£1,190.00	£1,325.00	£1,590.00	
6	Between 101m <sup>2</sup> to 200m <sup>2</sup>	£333.33	£400.00	£1,141.67	£1,370.00	£1,475.00	£1,770.00	

Regularisation Fee
No VAT payable
£937.50
£1,300.00
£1,687.50
No VAT payable
£1,450.00
£1,987.50
£2,212.50

**Regularisation Fee** 

No VAT payable £1,300.00

**Regularisation Fee** 

No VAT payable

Loft Conversions							
Category	Description	Full Plans - Plan Charge (Payment 1 of 2)		Full Plans - Inspection Charge (Payment 2 of 2)		Building Notice Charge/ Total Full Plans Charge	
		exc VAT inc VAT		exc VAT	inc VAT	exc VAT	inc VAT
7	Loft conversion up to 60m <sup>2</sup>	£225.00	£270.00	£641.67	£770.00	£866.67	£1,040.00

#### Garages or Garage Conversion

Category	Full Plans Plan Char Description (Payment 1		harge	Full Plans - Inspection Charge (Payment 2 of 2)		Building Notice Charge Total Full Plans Charge	
		exc VAT	inc VAT	exc VAT	inc VAT	exc VAT	inc VAT
8	Erection or extension of a <b>detached</b> garage with or without a habitable room up to 100m <sup>2</sup>	£225.00	£270.00	£283.33	£340.00	£508.33	£610.00
9	Erection or extension of an <b>attached</b> garage with or without a habitable room up to 100 <sup>2</sup>	£225.00	£270.00	£433.33	£520.00	£658.33	£790.00
10	Conversion of garage to habitable room(s) up to 40m <sup>2</sup>	£225.00	£270.00	£241.67	£290.00	£466.67	£560.00

£762.50
£987.50
£700.00

Any electrical work carried out by a non-Part P registered electrican will require Building Regulation compliance, this will incur an additional cost which will be individually quoted.

Full Plans - Plan Charge is payable when the application is submitted, Inspection Charge is payable via invoice after the first inspection.

Building Notice - Inspections of building work only, plans are NOT checked and the fee is payable when the application is submitted.

Regularisation (retrospective works) charge is the Net (i.e. exc VAT charge) Building Notice Charge plus 50%.

### <u>TABLE A</u> NEW DWELLING

Annexe	4.3
--------	-----

Renovation of a thermal element to a single dwelling (i.e. roof, walls, floor)							
Category	Description	Full Plans - Plan Charge (Payment 1 of 2)		Full Plans - Inspection Charge (Payment 2 of 2)		Building Notice Charge/ Total Full Plans Charge	
		exc VAT	inc VAT	exc VAT	inc VAT	exc VAT	inc VAT
1	i.e. new roof; rendering, floors etc (up to 3 inspections)	£316.67	£380.00	N/A - included in plan charge		£316.67	£380.00

Internal alte	rations, installation of fittings (not electrical) and	l/or structural	alterations				
Category	Description	Plan C	Plans - Charge nt 1 of 2)	Full Plans - Inspection Charge (Payment 2 of 2)		Building Notice Charge/ Total Full Plans Charge	
		exc VAT	inc VAT	exc VAT	inc VAT	exc VAT	inc VAT
2a	Estimated cost up to £5,000	£358.33	£430.00	N/A - inclu cha	ded in plan rge	£358.33	£430.00
2b	£5,001 - £25,000	£166.67	£200.00	£408.33	£490.00	£575.00	£690.00
2c	£25,001 - £50,000	£250.00	£300.00	£558.33	£670.00	£808.33	£970.00
2d	£50,001 - £75,000	£408.33	£490.00	£708.33	£850.00	£1,116.67	£1,340.00

Regularisation Fee
No VAT payable
£475.00

Regularisation Fee
No VAT payable
£537.50
£862.50
£1,212.50
£1,675.00

	Window/Do	indow/Door replacement (for new windows or door openings i.e structural changes, the charge is based on category 2)										
	Category	Description	Plan C	lans - Charge nt 1 of 2)	Inspectio	Plans - on Charge nt 2 of 2)	Building Notice Charge/ Total Full Plans Charge					
			exc VAT	inc VAT	exc VAT	inc VAT	exc VAT	inc VAT				
	3a	Per application 1 to 10 windows and/or doors	£200.00	£240.00	-	ded in plan Irge	£200.00	£240.00				
	3	Per application 11 to 20 windows and/or doors (21+ individually determined)	£258.33	£310.00	-	ded in plan Irge	£258.33	£310.00				

NB: Any electrical work carried out by a non-Part P registered electrican will require Building Regulation compliance, this will incur an additional cost which will be individually quoted.

Work under Table C which is carried out at the same time as work under Table B will be eligible for a 25% discount except for electrical work.

Full Plans - Plan Charge is payable when the application is submitted, Inspection Charge is payable via invoice after the first inspection.

Building Notice - Inspections of building work only, plans are NOT checked and the fee is payable when the application is submitted.

Regularisation (retrospective works) charge is the Net (i.e. exc VAT charge) Building Notice Charge plus 50%.

Regularisation Fee
No VAT payable
£300.00
£387.50

### <u>TABLE A</u> NEW DWELLING

Industrial and storage usage										
Category	Description	Full Plans - Plan Charge (Payment 1 of 2)		Full Plans - Inspection Charge (Payment 2 of 2)		Full Plans Total				
		exc VAT	inc VAT	exc VAT	inc VAT	exc VAT	inc VAT			
1	Floor area up to 10m <sup>2</sup>	£200.00	£240.00	£300.00	£360.00	£500.00	£600.00			
2	11m² - 40m²	£300.00	£360.00	£358.33	£430.00	£658.33	£790.00			
3	41m² - 100m²	£408.33	£490.00	£508.33	£610.00	£916.67	£1,100.00			
4	101m² - 200m²	£508.33	£610.00	£766.67	£920.00	£1,275.00	£1,530.00			

Regularisation Fee						
No VAT payable						
£750.00 £987.50						
£1,375.00						
£1,912.50						

All other classes											
Category	Description	Full Plans - Plan Charge (Payment 1 of 2)		Full P Inspectio	lans - n Charge	Full Plans Total					
				(Paymer	nt 2 of 2)						
		exc VAT	inc VAT	exc VAT	inc VAT	exc VAT	inc VAT				
1	Floor area up to 10m <sup>2</sup>	£300.00	£360.00	£558.33	£670.00	£858.33	£1,030.00				
2	11m² - 40m²	£408.33	£490.00	£758.33	£910.00	£1,166.67	£1,400.00				
3	41m² - 100m²	£508.33	£610.00	£1,016.67	£1,220.00	£1,525.00	£1,830.00				
4	101m² - 200m²	£608.33	£730.00	£1,308.33	£1,570.00	£1,916.67	£2,300.00				

Regularisation Fee
No VAT payable
£1,287.50
£1,750.00
£2,287.50
£2,875.00

### <u>TABLE A</u> NEW DWELLING

# TABLE EALL OTHER NON DOMESTIC ALTERATIONS

	ALL O	THER NON DO	DIVIESTIC ALT	ERATIONS				
novation of a thermal elemen	ıt (i.e roof, floor, walls)							
			Plans - Charge		II Plans - ction Charge	Full Plans Total		
Category	Description	(Payment 1 of 2)		(Payment 2 of 2)				
		exc VAT	inc VAT	exc VAT	inc VAT	exc VAT	inc VAT	
1a	Estimated cost up to £50,000	£158.33	£190.00	£200.00	£240.00	£358.33	£430.00	
1b	£50,001 - £100,000	£158.33	£190.00	£250.00	£300.00	£408.33	£490.00	
1c	£100,001 - £250,000	£158.33	£190.00	£300.00	£360.00	£450.00	£540.00	
erations not described elsew	here including structural alterations an	nd installation o	of controlled fi	ttings				
			Plans -		II Plans -			
Category	Description	Plan C	Charge	Inspec	ction Charge	Full Plans Total		
0,1		(Paymer	nt 1 of 2)		nent 2 of 2)			
		exc VAT	inc VAT	exc VAT	inc VAT	exc VAT	inc VAT	
2a	Estimated cost up to £5,000	£191.67	£230.00	£366.67	£440.00	£558.33	£670.00	
2b	£5,001 - £25,000	£275.00	£330.00	£450.00	£540.00	£725.00	£870.00	
2c	£25,001 - £50,000	£366.67	£440.00	£941.67	£1,130.00	£1,308.33	£1,570.0	
2d	£50,001 - £100,000	£550.00	£660.00	£1,566.67	£1,880.00	£2,116.67	£2,540.0	
2e	£100,001 - £150,000	£733.33	£880.00	£2,191.67	£2,630.00	£2,925.00	£3,510.0	
ndow/door replacement (for	new windows or door openings i.e stru	uctural change	s, the charge is	based on cate	gory 2)			
			Plans - Charge		II Plans - ction Charge	Full Plans Total		
Category	Description		nt 1 of 2)	-	nent 2 of 2)			
		exc VAT	inc VAT	exc VAT	inc VAT			
За	Per application up to 20 windows and/or doors	£316.67	£380.00	included in plan charge		£316.67	£380.00	
3b	Per application over 20 and up to 50 windows and/or doors	£450.00	£540.00	included in plan charge		£450.00	£540.00	
tallation of Mezzanine floor u	ip to 500m <sup>2</sup>							
Category	Description		Plans - Charge		ll Plans - ction Charge	Full Plans Total		
		(Paymer	nt 1 of 2)	(Payr	nent 2 of 2)			
		exc VAT	inc VAT	exc VAT	inc VAT	exc VAT	inc VAT	
4	Up to 500m²	£366.67	£440.00	£733.33	£880.00	£1,100.00	£1,320.0	
ice / Shop fit out								
			Plans -		II Plans -		Tatal	
Category	Description		Charge	Inspection Charge (Payment 2 of 2)		Full Plans Total		
			nt 1 of 2)					
		exc VAT	inc VAT	exc VAT	inc VAT	exc VAT	inc VAT	
50	Eleonarea un to 500m²	£275.00	£330.00	£450.00	£540.00	£725.00	£870.00	

5a	Floor area up to 500m <sup>2</sup>	£275.00	£330.00	£450.00	£540.00	£725.00	£870.00
5b	Floor area 501m2 to 1000m <sup>2</sup>	£366.67	£440.00	£633.33	£760.00	£1,000.00	£1,200.00

\*Additional Change of Use charge (category 6) of £300 applies in addition to all associated building work, which will be subject to the charges detailed in the table above.